# **OBITUARIES**

#### **MEGAN TASKER**

Former New Zealand and Wellington Softball player



Megan Tasker sadly lost her battle with cancer on 13<sup>th</sup> September 2018. Megan was in the NZ White Sox Team between 2010-2012. She was a player who exemplified grit and determination on the field and a never give up attitude. Coach Naomi Shaw

remembers her as being the ultimate team player. She trained hard and played hard, showed true character and was totally supportive of everyone in the team.

She played her softball in New Zealand with the Wellington Women's Representative Team, Halswell (Canterbury) and Miramar (Wellington) Softball Clubs before moving to live in Australia.

The NZ Softball Community was deeply saddened and shocked with the passing of this beautiful and talented young lady. The sincere condolences of the softball community go to Megan's Whanau & Friends.

#### **DES McCAMMON**

A life member of both the Ellis Park club and the Otago Softball Association, he had a huge involvement in the game.

Ellis Park stalwart and fellow Otago Softball life member Kath McGilbert said he was an everpresent figure. "He was passionate about the game; he had a heap of knowledge".

"As long as I can remember he's always been involved in softball, he's always helpful, always loyal". "He would give up his time to coach, put his hand up to help out with functions and sitting on committees and being part of organising tournaments, always being active". "He's always out supporting softball on Saturday's, even after giving up his coaching and umpiring, he was always on the sideline supporting his club.

Beginning as a player with Ellis Park, he branched out into coaching, administration and officiating roles. He held various roles on the OSA executive, and coached both club and representative teams.

On the national level, he helped form the junior advisory board for Softball New Zealand, which looked after junior softball.

He was a key figure in introducing Tee-ball to New Zealand, as well as writing The Little Red Softball Book, a rule book distributed to the country's schools. Alongside that, he umpired locally and earned his New Zealand umpires badge.

#### DAVE SORENSON

The Cardinals and Hutt Valley legend was the father of Mark Sorenson, current coach of the world

champion NZ Black Sox.

The pair are the only father and son combination inducted into the Softball NZ and International Softball Federations Halls of Fame.

David Sorenson was born in Nelson but moved to Lower Hutt with his family at a young age and



remained a proud Valley man for the rest of his life.

He attended Waddington Drive primary school and Petone Memorial Technical College with sport the centre of his life. Dave played rugby for the Petone club through to senior division two level and represented Wellington in the junior grades. But he always maintained softball was his great sporting love.

He joined the Cardinals club in 1951 and was proud to say in 2016: "I never played for any other club". Sorenson pitched for Cardinals at premier level for three years and first represented Hutt Valley as a teenage outfielder. However, Sorenson made his name as a first baseman.

Dave Sorenson was selected on the first NZ world championships team in 1966 and was one of the top batters for the Pilgrims on their North American tour and the world tournament in Mexico City where he batted .269 with seven hits from 26 turns at bat for the bronze medal winning NZ team. It was the first of four world championship selections for Sorenson, who was joined on the NZ team by his first Cardinals junior coach, Ross Smith.

His proudest moment as a NZ player came in 1976 when Sorenson captained his country for a world series at home in the Hutt Valley. Sorenson led NZ to a shared gold medal with the United States and Canada when a three-way tie was declared after rain forced the tournament to be abandoned.

Dave continued to play club and representative softball until 1981 and also found time to become a qualified NZ umpire. He served on both the Hutt Valley and NZ Softball executives.

But coaching became his forte – both before and after he hung up his cleats. He was coaching Cardinals and Hutt Valley while still a player, and coached both to national titles. He is also coached the Hutt Valley women's team for a season in the mid-1990s.

He became assistant-coach to Mike Walsh of the silver medal winning Black Sox at the 1992 world championships in Manila. Mark captained the Black Sox at that tournament, making the Sorensons the first father and son to captain the national team at the sport's pinnacle event.

Dave Sorenson was inducted into the ISF (International Softball Federation) Hall of Fame in 1993 and the NZSA HoF in 1995. Mark joined him in the ISF HoF in 2009 and the NZ HoF in 2014.

#### WILLIE KOTUHI



On the 14<sup>th</sup> March 2019, New Zealand Softball, and more particularly Whanganui Softball, lost one its favourite sons in the passing of Willie Kotuhi. Willie was aged 64, and during his life he became an integral and vital cog in the lives of many softball families firstly in Wellington from the late

1970s and then in Whanganui since 1994.

He is survived by his wife Tuaine and their five children who have all been involved in all aspects of softball from playing, coaching, volunteering and managing numerous teams both Club and Representative in all age-groups through those years. His infectious sense of humour and nononsense approach made him a likeable and valued member of the Softball Community at all levels.

At his funeral service held at the Whanganui Softball Association's Ballpark a large crowd gathered outside the clubrooms where the service was conducted in bright sunshine. Maybe the good weather was a sign that he was in a better place and for us not to worry and get on with living. Present were family and extended whanau, friends, softballers of all ages and from afar, former work colleagues and many of those whose lives Willie had touched in so many ways. Willie was never one for accolades, recognition or praise. He did all his work for the love of the game and his family. He will be missed but not forgotten.

#### MERVYN (MERV) CLYMA

Otago softball has lost a second significant figure in a matter of months. Merv Clyma died in Nelson on



January 20 2019 aged in his late 70s. Mervyn will be sadly missed by his wife, Fran Clyma (nee Deaker) and three children, Maria, John and Thomas, and grandchildren. A founding member of the Ellis Park club, Clyma played for the club through his teenage years. He switched to Dodgers in the late 1950s as

he wanted to become a pitcher. In 2013 a shield bearing Clyma's name was created to be played for between the two clubs.

He was a staple in the Otago team throughout the years and played for the South Island in 1960 and New Zealand in 1967.

While working as a sales representative he also played for Auckland, Wellington and Manawatu. When he returned to Dunedin in 1974 he made his mark as a coach, both with Otago and Dodgers, while continuing to play into the 1980s.

He coached the South Island to an upset one-run win over the North Island in 1982. A year later he coached the Black Sox against the United States and Japan. Alongside that he was instrumental fundraising for the Dodgers club.

He also played senior football for Roslyn Wakari and in later years took up bowls and bridge.



# NEW ZEALAND SOFTBALL ASSOCIATION INC

PRESENTS THE

82<sup>ND</sup> ANNUAL REPORT & ACCOUNTS

FOR THE YEAR ENDED 31<sup>ST</sup> MAY 2019

# CONTENTS

OBITUARIES1
CONTENTS4
NZ SOFTBALL ASSOCIATION OFFICE BEARERS
MEMBERSHIP NUMBERS6
CAPITATION FEES7
SECTION 1 : THE BOARD8
PRESIDENT'S REPORT – NICKY SHERRIFF9
CHAIRMAN'S REPORT – LYNDA O'CAIN10
CHIEF EXECUTIVE'S REPORT - TONY GILES11
HONOURS12
INTERNATIONAL SOFTBALL FEDERATION HALL OF FAME
SOFTBALL NEW ZEALAND HALL OF FAME
DISTINGUISHED SERVICE AWARDS12
SOFTBALL NZ ANNUAL AWARDS 2017/201813
SECTION 2 : REPORTS
SOFTBALL MANAGER'S REPORT - GLEN ROFF
CHIEF UMPIRE'S REPORT–WIREMU TAMAKI18
CHIEF SCORER'S REPORT – LIL NATANA19
SECTION 3 : THE GAME
NATIONAL TEAM RESULTS21
NATIONAL TOURNAMENT RESULTS
OPEN CLUB CHAMPIONSHIP
UNDER 23 NATIONAL TOURNAMENTS40
UNDER 18 NATIONAL TOURNAMENTS42
UNDER 15 NATIONAL TOURNAMENTS44
NZ SECONDARY SCHOOLS DIV 1 CHAMPIONSHIP46
SECONDARY SCHOOLS DIV 2 CHAMPIONSHIP48
NATIONAL TOURNAMENT TROPHY & AWARD WINNERS
2019 / 2020 NATIONAL TOURNAMENT FIXTURES52
NATIONAL TOURNAMENT ENTRIES 1978 TO 201953
SECTION 4 : FINANCIALS

# NZ SOFTBALL ASSOCIATION OFFICE BEARERS

PATRON	Bob Leveloff	LIFE MEMBERS (+ Passed; * ISF Hall of Fame)
PRESIDENT	Nicky Sherriff	
CHAIRPERSON	Lynda O'Cain	Harry Atkin +
		Emma Bright
BOARD MEMBERS	Rhys Casley	Roy Dalton +
	Sharon Kawe	Ed Dolejs *
	Steve Leppien	Dale Eagar
	Duncan Enoka	Merrell Ferguson *
	Chris Patterson	Don Freeman +
CHIEF EXECUTIVE	Tony Giles	Jim Gibson +
SOFTBALL MANAGER	Glen Roff	Danae Goosman MNZM
ADMINISTRATION MANAGER	Chris Gates	Rusty Hay +
<b>EVENTS &amp; NATIONAL TEAMS</b>	Eugene Gilbert	Paul Higgins +
PROJECT SUPPORT ADMINISTRATOR	Tania Giles	David Howe +
REGIONAL DEV. OFFICER	Stacey Te Kawa (to Dec 2018)	Alfred Jenkins +
	Stanley Doney (from Jan 2019)	Lyndsey Leask * QSM
UMPIRE IN CHIEF	Wiremu Tamaki	Robert Leveloff * MNZM
		Gerry Marshall +
CHIEF SCORER	Lil Natana	C (Mick) R Murphy +
NZ STATISTICIAN	Elaine Karsten	Colin J Pringle +
WEBMASTER	Gwen Gilbert	Nicky Sherriff
SOLICITOR	Gibson Sheat	C (Tex) L Shields +
AUDITOR	Grant Thornton	Joyce Smith +
		Ray Tibbits

George Vincent \* OBE +

John T Voyle \* MBE +

Alfred Whelan \* MBE +

William (Bill) H Wilson +

Ray Weaver \* +

The following is a list of affiliated associations together with their playing strengths (team numbers).

		2018/2019	)		2017/2018	3	2016/2017		
	Open	Social	School	Open	Social	School	Open	Social	School
	Grade	Grades	Children	Grade	Grades	Children	Grade	Grades	Children
South Canterbury	0	9	27	0	9	34	0	10	37
Auckland	74	0	181	73	0	187	78	0	158
Canterbury	69	14	204	70	11	192	80	21	212
Central Otago	0	2	24	0	2	25	0	5	23
Counties Manukau	45	0	79	37	0	72	35	0	77
Hawkes Bay	4	7	52	4	9	63	16	0	106
Horowhenua	0	0	14	0	0	0	0	0	22
Hutt Valley	40	0	144	41	0	86	42	0	81
Manawatu	9	16	67	6	16	62	4	14	63
Marlborough	1	0	14	2	0	15	2	0	16
Mid North (BOI)	0	12	24	0	6	24	N/A	N/A	N/A
Nelson	9	4	18	11	0	18	15	4	17
North Harbour	26	8	47	26	19	65	28	26	65
Otago	13	5	51	18	0	50	14	0	57
Southland	28	0	48	27	0	53	22	0	44
Tairawhiti	6	0	45	4	0	49	5	2	45
Waikato	9	7	35	8	8	59	11	9	53
Whanganui	0	12	30	0	10	49	0	8	37
Wellington	64	14	127	59	14	143	61	14	129
Western BoP	9	5	8	11	5	10	5	6	12
Totals	406	115	1239	397	109	1256	418	119	1254



# CAPITATION FEES

	Adult	School Children	2018/2019 Total	2017/2018 Total
South Canterbury	\$0	\$192	\$192	\$193
Auckland	\$24,272	\$2,910	\$27,182	\$27,272
Canterbury	\$22,632	\$2,732	\$25,364	\$25,489
Central Otago	\$0	\$0	\$0	\$0
Counties Manukau	\$14,760	\$1,507	\$16,267	\$13,538
Hawkes Bay	\$1,312	\$834	\$2,146	\$2,301
Horowhenua	\$0	\$0	\$0	\$0
Hutt Valley	\$13,120	\$1,575	\$14,695	\$14,834
Manawatu	\$2,952	\$1,064	\$4,016	\$2,948
Marlborough	\$328	\$252	\$580	\$909
Mid North (BOI)	\$0	\$0	\$0	\$0
Nelson	\$2,952	\$353	\$3,305	\$3,920
North Harbour	\$8,528	\$985	\$9,513	\$9,803
Otago	\$4,264	\$747	\$5,011	\$6,822
Southland	\$9,184	\$958	\$10,142	\$9,800
Tairawhiti	\$1,968	\$759	\$2,727	\$2,159
Waikato	\$2,952	\$777	\$3,729	\$3,578
Whanganui	\$0	\$506	\$506	\$731
Wellington	\$20,992	\$1,763	\$22,755	\$21,509
Western BOP	\$2,952	\$190	\$3,142	\$3,828
		_	\$151,272	\$149,634



# **SECTION 1 : THE BOARD**



- President's Report
- Chairman's Report
- Chief Executive's Report
- Honours
- Annual Awards
- Commercial Partners



Nau mai haere mai

## **PRESIDENT'S REPORT – NICKY SHERRIFF**


As I write this report the Golden Homes Black Sox are front of mind as they head to Prague to contest another World Championship pursuing an opportunity to extend their incredible record on the world softball stage. Like most of you I will be watching their progress and wishing them every success.

At the same time the Canterbury Baby Hawkes are in Jakarta, Indonesia looking to qualify for the Little League World Series to be held later in the year in Portland, USA. This is a new initiative and a very exciting opportunity for our young players to get some experience of travelling overseas and competing. Equally impressive is the amount of work the team has done to fundraise to get to Jakarta. I wish the team and their coaches well.

More recently Naomi Shaw became softball's newest member of the New Zealand Order of Merit. Congratulations to you for receiving your Queen's Honour. This is well-deserved recognition for all that you have contributed (and continue to contribute) to softball.

Softball events have been keeping Softball NZ and associations busy over the past year. While planning is well underway for hosting the Men's World Cup in 2021 at Rosedale Park, immediately in front of us is the upcoming 2020 Junior Men's Softball World Cup hosted by the Manawatu Association. The organising committee has been working hard in partnership with Softball NZ and the Palmerston North City Council to put some shape around this event. The generosity of the Council towards upgrading Colquhoun Park and the other services they are providing are appreciated as are the efforts of the organising committee. Previous host associations have set a high bar for hosting international softball events and Manawatu is continuing in that vein. These opportunities create a great springboard for associations to develop meaningful partnerships, build their volunteer pool, raise their local profile and create legacy opportunities for softball post the event.

During the year I have had the opportunity to work with the Board on softball's new strategy. I have been impressed with the knowledge and depth of thought provided by board members and the quality of the conversations that have been had as the plan was being shaped. One of the biggest challenges we face as part of the sport sector is to keep up with and respond to change. It is no longer enough to do what we've always done,



especially if we want different results. The pace of change is rapid and keeping up with that change is not easy. Our best opportunity to keep building our great game and get ahead of the curve is through more and better collaboration within our code and with other codes.

Unfortunately, the softball fraternity has lost some amazing people over the past year, people who have contributed immensely to the game locally and/or nationally. While there will be others, I acknowledge the passing of Megan Tasker, a former White Sox player, Des McCammon and Merv Clyma, both wonderful stalwarts of Otago softball, and more recently, Dave Sorenson, New Zealand's first World Championship winning captain. All have added something special to our game and while we lament their passing, we also celebrate their time with us.

Our people are our greatest asset and are the critical part of the development of our game. To those who have given their time and energy to coach, administer, govern, umpire, score, fundraise, sponsor, support, and look after grounds to enable others to play – thank you. Every effort counts and without your efforts – paid or volunteer – the opportunities would not be there for people to play and enjoy our game.

The Board continues to work hard on your behalf and towards the future. I thank them for their commitment and the skills they bring to table. Equally, the Softball NZ office performs incredibly well given the small number of staff we have. Their workloads can sometimes be hugely demanding yet they continue to get things done and keep softball moving forward. So, to Tony and his team, thank you for another great year. Roll on next year!

Nicky Sherriff President Softball NZ

## CHAIRMAN'S REPORT – LYNDA O'CAIN

On behalf of the Softball New Zealand Board I am extremely pleased to report that Softball in New Zealand has had another solid year both on and off the diamond.

#### Highlights

- Securing the 2020 U18 Boys World Championships for Palmerston North
- The upcoming 2021 Men's World Championship at North Harbour
- The Challenge Cup held at North Harbour including 3 of the top 4 Mens teams in the world
- The White Sox's opportunity to qualify for the 2020 Olympics in Japan
- The upcoming tours for our U23's and U15's to international events
- Naomi Shaw awarded Member of the New Zealand Order of Merit (MNZM) award in the Queen's Birthday honours
- Stable participation numbers players, coaches, umpires and scorers
- Hutt Valley taking the Women's National title and Auckland taking the Men's National title
- Magpie's winning the Women's National Club title and Ramblers winning the Men's National Club title
- Canterbury took the inaugural U15 events, with Wellington and Hutt Valley sharing honours at U18. Auckland took the U23 women's title and Wellington took the men's title
- Ongoing opportunities for Sky Sport broadcast

We have completed the One Softball: Kia Whakakotahi Te Hoe O Te Waka Strategic Plan 2019 – 2029

It has been a very robust process involving key stakeholders to ensure that we have a very clear direction and priorities going forward. The plan is now in place with a focus on encouraging greater alignment across our sport and to work more efficiently and collaboratively as a sport together. We have exceptional people and resources within our sport so it's important that we apply the key concepts of teamwork and we encourage Associations to align their own plans so that our sport can achieve the best outcomes collectively.

4 Strategic Outcomes:

- A bigger, more diverse participant base
- Capable, aligned and consistent delivery
- Strengthen the business of softball
- High performance success

An essential aspect of this 10year approach is to ensure that we review the key areas of focus and adapt as we go.



We also continue to develop our relationship with the World Baseball Softball Confederation to ensure that we have a strong voice internationally.

As with all sport in New Zealand, maintaining a solid financial foundation is a key focus for SNZ to ensure delivery of our strategic goals and keep growing and developing Softball in New Zealand. We continue to perform well financially and it important to acknowledge our great SNZ team and particularly our wonderful CEO, Tony Giles. His dedication, planning, execution and passion for our sport is a key factor in so much of what we have achieved in the time he has been with us.

A big thank you to our funders Sport NZ, HPSNZ, and also to our generous sponsors Golden Homes, Temperzone, ELE group, aibGroup, TAB, Mizuno, Dynasty Sport, Bartercard, Air New Zealand, Tandem Travel, and all the charitable trusts for your ongoing support of softball.

To the current members of our Softball New Zealand Board - Sharon Kawe, Rhys Casley, Chris Patterson, Steve Leppien and Duncan Enoka and to Nardus Oelofse, who resigned recently, thank you for the time you invest in our sport and the attributes that you bring to the Board table in order to provide direction for our great game. Thanks also to our President Nicky Sherriff, who continues to provide us with exceptional insight and guidance.

Finally, I want to thank our wonderful volunteers who contribute so much to our game. You provide the backbone to our sport and we need to ensure that we continue to support you as well as provide opportunities for more people to be involved and experience why we are a sport for life.

With the refreshed Strategic Plan, there is the perfect opportunity for us to work together to ensure we are seen as a leading team sport that other sports aspire to emulate.

Lynda O'Cain Chairperson Softball NZ

## **CHIEF EXECUTIVE'S REPORT - TONY GILES**

#### FROM THE CEO

The 2018/19 year has been a busy and somewhat complex year operationally for the organisation as continued legislative change, and proposed changes in funding models cause concern.

There are significant challenges to creating transformational change in our community game. Too many are holding on to history and tradition at the expense of our future. We have to do things differently and work more closely together, building trusted partnerships and exercising leadership if the grassroots game is to thrive. We cannot move into the future holding onto the past and we must be agile enough to embrace change and challenge ourselves to be innovative and creative. Softball NZ can and should provide leadership in this space, but we cannot effect change without associations joining in the conversation and taking action to embrace new ways of making the game better for a wider range of people. Too often Softball NZ has to bear the brunt of rhetoric and practices that are not warranted and do not reflect the partnership approach that we are striving to create. Yes, we need to be accountable to our stakeholders, as do associations and clubs, but we cannot progress as a sport if we are working against each other. We need to embrace a new era of softball where we work together for the benefit of the game, where we cooperate, share ideas and information and are open to new ways of thinking and doing. If we cannot do this nothing will change and our sport will be the loser. We must do better.

Although I am pleased with our financial result, effectively a break even budget recording a deficit of -\$1263, we are still facing challenging times in an over populated and competitive sporting sector. Our projections show more revenue is required to continue to produce BAU, whilst government agencies and the Class 4 sector are both tightening their belts and providing complexity for national sporting organisations such as ourselves. I will continue to work closely with the board and our strategic partners by looking at new ways of generating revenue to sustain the business growth we have witnessed in recent years.

One such way we can look at non-core business revenue is by doing our business differently, and the upcoming broadcast deal with Sky Television will provide some short-term revenue gains in this space. This opportunity is significant for our sport and will be the first time in our history that broadcast production will generate revenue for the organisation. Only four short years ago Softball NZ was expensing \$10,000 a day to have live production capability. Digital innovation is evolving, and so too are we in the commercial space by the way we sell our story. I expect more wins as we continue this path.

The cost of our game continues to rise and whether domestically via club or association, or on the

national pathway we are dealing with families under significant pressure. I have no silver bullet here but will



continue to work with our commercial partners to make inroads amongst our age-group talent and particularly with a focus for gender equality in this space. Temperzone and ELE Group have been incredible in this space but it's imperative we build on this momentum to benefit all national products. The complexity here of course lies in only so much property to sell.

This year the Golden Homes Centurion Trust was established and assisted four young athletes within the national pathway (2 boys & 2 girls) with grants towards their specific softball needs. Golden Homes and Softball NZ has extended its partnership through to 2021 and have committed to supporting opportunities for aspiring young talent via the Centurions Trust each year.

Our programmes that take place off the diamond have a powerful impact on what happens on it, and to that end I am so incredibly proud of the opportunity that Softball NZ had to secure the 2020 U18 Mens World Cup.

The opportunity to partner with Palmerston North City Council on this exciting venture will not only bring the world's best youth talent to our shores next year, but help provide softball specific infrastructure to the Manawatu and surrounding regions for the next 20 years.

To that end I tip my hat to the extraordinary work that is taking place around the country with facilities from Surrey Park in Invercargill, upgrades at Mizuno Ballpark, Akina Park in Hastings, Colquhoun Park Palmerston North, planned upgrades at Rosedale Park, and the many other works that are being undertaken around the country to ensure our youth have an opportunity to engage in this great sport.

To the Softball NZ Board, I thank you. Your direction and belief in our small dedicated team is humbling and I look forward to working with you to deliver our sports exciting new strategic vision in the years to come.

To the Softball NZ staff, I salute you. Chris, Glen, and Eugene, under significant pressures and demands you continue to perform and I am truly humbled by the support you have provided me throughout another challenging year.

To Naomi and Anthea, I thank you on behalf of Softball NZ, and whilst officially not part of the NSO you will always be a part of our family, I thank you.

Tony Giles Softball NZ CEO

## HONOURS

(+ Passed; \* ISF Hall of Fame)

## **INTERNATIONAL SOFTBALL FEDERATION HALL OF FAME**

Lester Baldwin + Dennis Cheyne Ed Dolejs Jane Earnshaw Merrell Fergusson Kevin Herlihy MBE + Rhonda Hira Cheryl Kemp Eddie Kohlhase MNZM Lyndsey Leask QSM Bob Leveloff MNZM Marilyn Marshall Jarrad Martin MNZM Russell Moffatt Lesley Monk Debbie Mygind Michael Nichols Terry Nunns Charles Phillips + Peter Priddey + Dean Rice Paul Rodgers + Wayne Saunders Naomi Shaw MNZM David Sorenson + Mark Sorenson MNZM Robyn Storer Fiona Timu Don Tricker ONZM Chubb Tangaroa MNZM George Vincent OBE + John Voyle MBE + Owen Walford Michael Walsh ONZM Colin Ward MNZM Marie Ward Ray Weaver + Gina Weber MNZM Alf Whelan MBE + Michael White

## SOFTBALL NEW ZEALAND HALL OF FAME

Harry Atkin + Lester Baldwin \* + Wayne Baldwin + Don Brewer + Rhys Casley Dennis Chevne \* Jimmy Cotter + Ed Doleis \* Jane Earnshaw \* Merrell Ferguson \* Rosina Fletcher + Jan Foote Eva Goodall + Marty Grant Esme Hamilton + Natalie Hazlewood Kevin Herlihy \* MBE + Rhonda Hira \*

Steve Jackson Kere Johanson John Joyce Chervl Kemp \* Irene Keating Leslie Kina Eddie Kohlhase \* MNZM Lyndsey Leask QSM Nardi Leonard (Clark) Annie Lineham **Dave McKerchar Basil McLean** Bev Makinson + Gerry Marshall + Marilyn Marshall \* Jarrad Martin \* MNZM **Bill Massey** Russell Moffat \*

Lesley Monk \* Debbie Mygind \* Michael Nichols \* **Dion Nukunuku** Terry Nunns \* Charlie Phillips \* + Char Pouaka Peter Priddey \* + Dean Rice <sup>3</sup> Paul Rogers \* + Martha Rush Wayne Saunders \* Patrick Shannon Naomi Shaw \* MNZM Jackie Smith Ross Smith + Dave Sorenson \* + Mark Sorenson \* MNZM Robyn Storer \* Wiremu Tamaki Chubb Tangaroa \* MNZM Fiona Timu \* Helen Townsend Don Tricker \* ONZM Melisa Tupuivao (Upu) Owen Walford \* Mike Walsh \* ONZM Colin Ward \* Marie Ward \* Brian Wareham Ray Weaver \* + Gina Weber \* MNZM Alf Whelan \* MBE + Michael White \* Travis Wilson

## **DISTINGUISHED SERVICE AWARDS**

Kevin Baldwin + Athol Bell + Maurice Bell Valmai Breen Don Brewer + Lou Brewer + Alf Brown + Reg Cameron + Naill Campbell + Joyce Chapman Joe Cross + Lorraine Dalley Garry Davidson Coralie Davies Elva Dyason + Ray Dyason

John Eagar + Maurice Fenton Fay Freeman ONZM Ron Furlona + Keith Gerrie + LG Gibb + Vicky Griffiths Ronnie Gurney Arch Hall + Arnold Hall Esme Hamilton + Les Herbert + Jean Humphreys + **Raewyn Humphreys** Doreen Hutchings + Frank Jellyman +

Frank Jeromson + Jill Johnson Rehe Joseph + Raewyn Judson Don Karsten Elaine Karsten HC King + Stu Kinghorn Eric Kohlhase + Graham Latta Thomas Laws + George McKeown + Pene Mack Jack Matthews Ken Morgan Jim Mulholland +

Ellis Palmer Joyce Phillips + Seph Porteous + Harry Redshaw + Jack Rochford Paul Rogers + Trevor Rowse + Cass Seeling Bill Smith + Stan E Smith + WE Smith + Maureen Sorenson Mary Wasson + Craig Waterhouse Don Yeates +

# SOFTBALL NZ ANNUAL AWARDS 2017/2018

## **SOFTBALLER OF THE YEAR 2017/2018 – JOEL EVANS**



Joel has had an outstanding year. On the domestic front he led the Hutt Valley NFC Men's Team to first place often playing in the unfamiliar pitching role. The HV team broke an 18 year drought when securing the title and Joel was named the NFC Most Valuable Player.

Joel's outstanding consistent form has helped his Dodgers club team secure many tournament wins during the season. He was named supreme winner at the 2018 Hutt Valley Sports Awards and was a runner up in the Sport Wellington Awards. Joel played in the 2018 February Series in North Harbour against the Czech Republic Team but it was in Whitehorse at the WBSC Men's World Championships in July 2017 where Joel shall forever be remembered for slamming a grand slam home run against the Aussies to secure a Black Sox 7th World Championship Title.

## **SNZ ANNUAL AWARDS**

**Domestic Coach** 

Of The Year

**Steve Deans** 

**Hutt Valley** 

National Coach Of The Year Thomas Makea Wellington



Personality Of The Year Scott Robertson Hutt Valley



Administrator Of The Year Steve Leppien Waikato



Volunteer Of The Year Debbie Hitakahiwai Auckland



Umpire Of The Year Wiremu Tamaki Wellington



Scorer Of The Year Carolyn McQueen North Harbour

### **SNZ MEN'S ANNUAL AWARDS**

Player Of The Year Joel Evans Hutt Valley



Pitcher Of The Year Nik Hayes Hutt Valley

VEW ZEALAND

Emerging Player Of The Year Jackson Watt Canterbury



## **SNZ WOMEN'S ANNUAL AWARDS**

Player Of The Year Lara Andrews Hutt Valley Pitcher Of The Year Courtney Gettins USA Emerging Player Of The Year Mereana Makea Wellington







NOTE: Winners of the 2018/2019 Annual Awards are announced at the 2019 AGM and will therefore appear in next year's Annual Report.

# **SECTION 2 : REPORTS**



- Softball Manager's Report
- Chief Umpire's Report
- Chief Scorer's Report



## **SOFTBALL MANAGER'S REPORT - GLEN ROFF**

Our partnership with Sport NZ and the delivery of the Community Plan continued. Year one of the plan centred on insights, collation of data and the writing of various working documents. Year two and three focused on the bedding in of new initiatives and elements of the work plans i.e.; National Facilities Plan, Workforce Plan, National Coaching Strategy and new alignment and competition structures. Below are several initiatives that were of significance to the Community Plan and softball in year three.

Softball NZ aligned its national age-grade tournaments to that of the WBSC international programme including U23, U18, and U15's. As a result of the alignment 3 fewer national tournaments were played during the national age grade representative season equating to 22 less teams competing from the previous year. Like any change in structure there are pros and cons. Some of the positives in this restructure were the U23 Women's competition. The inaugural Under 23 Women's Tournament exposed more female players between 19 and 23 to the performance level of the game and provided further opportunity for national team selection. The U23's including the men's competition had the second highest live streaming 'average reach' of 4523 and maintained a very high 'view average' of 67%. The realignment now provides an opportunity for regions to offer regional based tournaments catering for U14, U15, U16 and U17 age groups. A good example is the Jefferies and Jubilees Cup which now caters for South Island U15 rep teams. Through an increase in regional tournaments it allows more teams and players to compete as opposed to a selected few. Naturally there will be opponents to such change but our development pathway for ages 13-18 focuses on development opportunities and experiences and does not have a performance focus. For the first time Softball NZ merged the Division 1 Secondary schools' tournament with the Division 2 South Island tournament with the intent to promote and generate greater atmosphere between the two.

305 coach accreditations were completed, a decrease of 299 accreditations (49%) from the previous year. The decrease is largely due to two key areas 1) no new accreditation modules were developed last year and 2) a significant reduction in field accreditation deliveries. 203 online accreditations were completed as opposed to 102 field modules. A lack of approved Softball NZ coach education deliverers is an issue that stems across the country, an area that has been identified through the National Coaching Strategy.

Softball NZ partnered with Tairawhiti Softball and Sport Gisborne to deliver iCoach with a reach of 26,000 views. The iCoach programme targeted Foundation Coaches covering warm-ups and games with an emphasis on the "how to coach" through Physical Literacy principles while gaining an understanding of sport specific skills. The programme aligned to the Softball NZ Player and Coach Development



Pathway with narrative from Black Sox Head Coach Mark Sorenson. The videos provided an innovative coaching mechanism (including drone technology), one that is modern and appeals to today's coach. The upskilling of new coaches will not only help retain first time coaches but improve the quality of experience for the child.

We appointed three (with more to come) former US Student-Athletes as ambassadors to support young females understand the US college scholarship system and complexities of the application process. College graduates or alumni is an area that has historically been untapped, yet they offer a valuable service or role to our sport from a pathway perspective. Key objectives of the US Ambassadors initiative were to ensure we included a wide variation of colleges i.e. Divisions 1, 2, 3, Junior, Community and Private. To complement that thought process, we shoulder tapped Ambassadors that had attended one or more of identified colleges and were domiciled across the breadth of New Zealand. Through this approach young females and their parents can reach out with someone reasonably local and known within their own softball community.

Softball NZ rolled out the inaugural National Little League U15's Girls Tournament, hosted by Manawatu Softball Association. Having affiliated to Little League International earlier in 2018 we initiated our first qualifying event including 12 provincial teams. As a result, Canterbury will represent New Zealand at the Asia-Pacific and Middle East in Jakarta Indonesia with the winner competing in the Little League World Series in USA, in August. The opportunity to represent a province and country on the international stage is a secondary focus for promoting Little League. Our objective is for Associations to ultimately align with the Little League philosophies i.e. enjoyable opportunities for any child and volunteer to participate in a community-based program that is distinctive, unique, and promotes life lessons beyond the field of play.

Softball NZ developed a new modified softball product (Fastball 45) for the purposes of being broadcast on SKY Sport, this was filmed by SKY during the TAB Challenge Cup for their own consideration. Fastball 45 was received extremely well by; SKY Sport, players, officials and spectators through an exhibition game played at the TAB Challenge Cup. The new product offers a shorter, sharper and more compact version of softball in a 45min package and schedule to be broadcast in October/November for both male and females' franchises. This new softball product offers an alternative to traditional formats and will help revitalise some tournaments that are crying out for a competitive variation of the game.

Several other notable game development successes over the last financial year include:

- Ongoing marketing and promotion of the sport
- 22 Have a go days, up 1 on last season.
- Provided results of the VOP Club Experience survey to Association and clubs. The survey was complemented by a two-page info graphic providing a visual representation of collated data.
- Social media numbers continue to rise year on year through our media channels with a combined total number of 25,739, up 3,185 on last year. Facebook is a significant contributor with 20k likes.
- Live streaming increased to cover all national tournaments through Jason Gerbes Ballpark Broadcasting and was once again hugely successful.

- Rookie Sox teams and tournaments continue to grow year on year. RSX aligns to the very essence of what our sport is about and the reason why clubs and associations are engaging, more so than any other GD initiative that we have offered. In short it revolves around tournaments, family and a festival like approach - It is grassroots softball.
- Rollout of the online scorers learning platform. It is an outstanding product but unfortunately it hasn't been taken up by membership yet, potentially due to the subscription model.
- To reward and recognise our volunteers Softball NZ raised the bar investing significantly in the annual awards.

On behalf of the Softball NZ team we would like to thank you for the ongoing support of our game.

Glen Roff Manager Softball NZ





## CHIEF UMPIRE'S REPORT-WIREMU TAMAKI

E hoki ana āku whakaro ki a rātou mā kua hinga i te tau kua pahure mai. Ahakoa, ko wai, nei rā te tuku mihi ki a rātou katoa. Rātou ki a rātou, tātou ki a tātou, tau mai ko te mauri, ko te mauri e tau mai nei. Uhi, Wero, Haramai te toki! Haumi ē! Hui ē! Tāiki ē!

Once again, it is my privilege to report on the activities of the Softball NZ Umpiring Programme for the 2018/2019 season. Would you believe, I completed my fourth season at the helm, and it has been an remarkable journey. Working alongside an amazing group of volunteers who voluntarily gave up their personal time to bring the softball community, the best quality umpiring they could. And in doing so, there was celebration and there was heartbreak. However, at the end of the day fastpitch softball survived and everyone was a winner.

I reflect on the past season as a period of consolidation. We built the necessary umpiring frameworks into the four walls of our whare to hold up the roof of quality umpiring. We were guided by international best practices, the softball administration and the softball community to test our craft and make sure it was resilient. We knew what success looked like and what it did not look like. We knew where we had been and where we were going. Come take a trip around the Yard with me to see what we were doing during the 2018/2019 season to help get us there.

National Umpire Staff (NUS) – the NUS were represented by me as UIC, Lindsay Edwards as Deputy Director, Mark Porteous (Northern), Jeremy England (Central) and Dave Beaumont (Te Waipounamu) as Regional Directors, Lance Brown as the Regional Director at large and three Assistant Regional Directors – Kevin Gorman (Northern), Gavin Shepherd (Central) and Rikki Thompson (Te Waipounamu).

**Other Committees** – Dave Beaumont, Dennis Smith, Dave Fortin and Jill Farquhar made up our Rules Committee. Lindsay Edwards continued in his role as National Tournament Convenor and Alumni Convenor of the Assessment Framework. Continuing the work in progressing our grading frameworks was Jill Farquhar assisted by Mark Porteous and myself.

**Strategic Focus** – working on our strategic goals for the 2018/2019 season we commenced the second tranche of the Pathways Framework by introducing the workbook for Level One and the design for Level Two. The assessment framework was well tested by the group and provided us with accurate data of umpire performance for advancement. However, recruitment continued to be a challenge for the group. It remains a key strategic focus for the group.

**Recognition** - at the 2018 Softball NZ AGM I was fortunate to be recognised as the recipient of the Softball NZ Umpire of the Year. Thanks to my peers

and those in the softball community for the recognition.

Invercargill and Christchurch.



**Regional Clinics** - our season began with our traditional regional

clinics in September preparing our members for the new season. They were well attended through the regions with one in Auckland (Rosedale Park), one in the Hutt Valley (Fraser Park) and three in the southern region split across Nelson,

Major themes shared at the clinics covered the rules test, the new rule book format, professionalism in umpiring, game management, new tournament structure, plate and base mechanics, the tournament application process and the grading system.

**Rules Test** – we released the rules test in August 2018. We had 131 applicants sit the test. There were 71 applicants who sat the Level 1 - 3 test and 60 who sat the Level 4 - 7. The pass rates for Level 1 - 3 was 100% and for Level 4 - 7, it was 84%.

**National Tournaments** – during the season there were 10 national tournaments with 148 umpiring positions assigned to these tournaments. The programme used a combined umpiring pool of 66 members to cover those positions. Most umpires worked an average of 2.24 tournaments with six members working four or more tournaments.

#### International Appointments and Invitations

- Canada Cup, Vancouver, British Columbia, Canada – David Fortin
- TAB Challenge Cup International Men's Series, Auckland, NZ – David Fortin, Gavin Shepherd, Rikki Thompson, Dave Beaumont, Andrew McManus, Mark Porteous, Tony "TK" Kaiaruna, Lance Brown, Brydon Wells, Wiremu Tamaki (TCU).
- WBSC SD Senior Women's, Chiba, Japan Lance Brown and Tony 'TK' Kaiaruna
- SNZ Canadian Exchange David Fortin

**Grading Passes** – at the time of writing this report the NUS had not met for its annual meeting to confirm grading passes for the 2018/2019 season.

**Final Comment –** on behalf of the group and the entire fraternity I would like to acknowledge and thank the immense support we receive from Tony Giles, Eugene Gilbert and the team at Softball NZ – thank you. And to our softball community, a huge thank you.

Yours in Fastpitch Softball

Wiremu Tamaki Softball NZ Umpire-In-Chief Kaiwhakawaa Matua - Poiuka Aotearoa

## CHIEF SCORER'S REPORT – LIL NATANA

#### SCORING PANEL 2018/19

lan Ditfort Marie Byrne Lynnette Leathart Elaine Karsten

Central Deputy Southern Deputy Northern Deputy NZ Statistician

#### **CO-ORDINATORS 2018/19**

Qualification Tournament-Database Elaine Karsten Uniforms Equipment Website/Social Media Electronic

Marie Byrne **Rachel Cade** Lynnette Leathart Viti Flannigan Ian Ditfort

#### **INTERNATIONAL SCORING**

Once again in the 2018/19 season we have had people appointed to NZ international teams as team scorers / statisticians. These appointments recognise the scorer, and the important role they play both within the team, providing valuable statistical data for the coaches during a campaign, as well as providing important records for Softball NZ of the performances of the team and the individual players.

Congratulations to: lan Ditfort Tracee Topia Lil Natana Lynnette Leathart Deborah Douglas Brooke Rowland

Black Sox Black Sox B White Sox Junior White Sox U23 Girls NZ Development Squad

#### 2018/19 TOURNAMENTS AND APPLICATIONS

Thank you to all Scorers for their participation in our National Tournaments over the last season. Staffing of tournaments this season was fantastic. Special mention must go to the tournament Chief Scorers and Statisticians for their contribution to the tournaments. The Panel and I appreciate the time and effort that the following scorers put in:

Tournament	Chief	Statistician
U15 Boys	Lynnette Leathart	Karina Rueb
U15 Girls	Cat Hancock	Di Tulloch
U18 Boys	Pat Hannah	Elaine Karsten
U18 Girls	Di Tulloch	Lil Natana
U23 Men & Women	Christine Eden	Joanne Hyde
Women's Clubs	Elaine Karsten	Sharon Williams
Men's Clubs	Carolyn McQueen	Lynnette Leathart
NFC	Lil Natana Ian Ditfort (I.T)	Elaine Karsten
Div 1 Sec S	Vicky Griffiths	Elaine Karsten

Well done to the all Chiefs and Statisticians for a job well done.

#### TECHNOLOGY

Stat Trak is used for all players stats and lifetime stats. IScore is used for all National Tournament Finals and International Events.



#### EXAMS 2018/19

We had 3 people who sat their badge and passed We had 5 people whom sat their qualifying and passed

Theory and Refresher was set down for 26 May 2019

Thanks to Marie Byrne for her work at setting out the exam and congratulations to all Scorers who sat the exam and passed.

#### FORMS

Scorers Manual, Beginners Manual, Tournament Guide, Code of Conduct, Emergency Contact. These forms can be downloaded from our Scorers Website

#### **TAB CHALLENGE CUP**

Teams: Golden Homes Black Sox Japan Australia Black Sox B Officials for this were: Chief Scorer Lil Natana Statistician Elaine Karsten IT Lynnette Leathart Officials Carolyn McQueen, Charla Edwin, Di Tulloch

#### SCORER OF THE YEAR: Carolyn McQueen

#### UMPIRES

Wiremu Tamaki, to you and your Team of Umpires, it has been a pleasure to work alongside you all and we look forward to next season.

#### SOFTBALL NZ STAFF

I'd like to thank Tony Giles, Eugene Gilbert, Glen Roff and the rest of the Softball NZ Team, for their support this season.

To all scorers across the country once again thank you for your contribution to the sport over the past season.

To the Panel, Elaine Karsten, Lynnette Leathart, Ian Ditfort and Marie Byrne, thank you for your support throughout the season.

Nga mihi kia koutou katoa

Lil Natana Chief Scorer

# **SECTION 3 : THE GAME**



- National Team Results
- National Tournament Results
- National Tournament Trophy & Award Winners
- 2019 / 2020 National Tournament Fixtures
- National Tournament Entries (1978 2019)



## NATIONAL TEAM RESULTS



## **Golden Homes New Zealand Black Sox**

Intercontinental Cup Prague, Czech Republic 28 August – 1 September, 2018

TEAM					
Nik Hayes	ΗV	Pita Rona	NH	Ben Enoka	AK
Daniel Chapman	AK	Joel Evans	HV	Thomas Enoka	AK
Campbell Gibson	AK	Cole Evans	AK	Campbell Enoka	AK
Eru Drage	AK	Rhys Evans	AK	Reilly Makea	WN
Kallan Compain	AK	Jerome Raemaki	WN	Jackson Watt	СВ
Zane Van Lieshout	AK	Joe Ferriso Jr	HV		
MANAGEMENT					
Head Coach	Darry	Marino	Battery Coach	Jim Wana	
Assistant Coach	Steve	Deans	Team Scorer	Ian Ditfort	
Assistant Coach Manager		Deans / Eden	Team Scorer Video Analyst	Ian Ditfort Conrad Bain	
		/ Eden			
Manager	Casey Paul A	/ Eden Aitu			
Manager Medical Lead	Casey Paul A	/ Eden Aitu		Conrad Bain	NST
Manager Medical Lead Series Results – 1s	Casey Paul A	Z Eden Aitu CC	Video Analyst	Conrad Bain	NST
Manager Medical Lead Series Results – 1s OPPOSITION	Casey Paul A	Z Eden Aitu CO RESULT	Video Analyst RUNS FO	Conrad Bain R RUNS AGAI	NST
Manager Medical Lead Series Results – 1s OPPOSITION United States of America	Casey Paul A	Z Eden Aitu CO RESULT Win	Video Analyst RUNS FO 7	Conrad Bain R RUNS AGAI 0	NST
Manager Medical Lead Series Results – 1s OPPOSITION United States of America Argentina	Casey Paul A	y Eden Aitu CO RESULT Win Loss	Video Analyst RUNS FO 7 3	Conrad Bain R RUNS AGAI 0 5	NST
Manager Medical Lead Series Results – 1s OPPOSITION United States of America Argentina Denmark	Casey Paul A	Z Eden Aitu CC RESULT Win Loss Win	Video Analyst RUNS FO 7 3 15	Conrad Bain R RUNS AGAI 0 5 0	NST





## **Golden Homes New Zealand Black Sox**

TAB Challenge Cup ELE Stadium, Rosedale Park, North Harbour 8 – 10 February, 2019

1

3

## TEAM

Japan

Nathan Nukunuku	AK	Tyron Bartorillo	СВ	Ben Enoka	AK
Daniel Chapman	AK	Joel Evans	HV	Thomas Enoka	AK
Wayne Laulu	WN	Cole Evans	AK	Campbell Enoka	AK
Eru Drage	WN	Josh Pettett	WN	Reilly Makea	WN
Kallan Compain	AK	Jerome Raemaki	WN	Jackson Watt	СВ
Zane Van Lieshout	AK	Joe Ferriso Jr	HV		
MANAGEMENT					
Head Coach	Mark	Sorenson	Pitching Coach	Jim Wana	
Assistant Coach	Darryl	Marino	Team Scorer	Ian Ditfort	
Manager	Casey	/ Eden	Video Analyst	Conrad Bain	
Series Results –	2nd Pla	ce			
OPPOSITION		RESULT	RUNS FO	R RUNS AG	AINST
Black Sox B		Win	5	0	
Japan		Loss	0	3	
Australia		Win	13	4	
Japan		Win	5	1	
Australia		Win	6	5	
Black Sox B		Win	7	0	



Loss



## New Zealand Black Sox B TAB Challenge Cup ELE Stadium, Rosedale Park, North Harbour 8 – 10 February, 2019

## TEAM

Campbell Gibson	AK	Ben Watts	С	B Ethan	Johnston	СВ
Jayden Stratford	WN	Cory Timu	H	V Pita R	lona	NH
Zac Boyd	WN	Dante Matakatea	W	N Rhys	Evans	AK
Josh Harbrow	СВ	Callum Bishop	C	B Conne	or Peden	AK
Bradley Bennett	AK	Seth Gibson	Al	< Damo	n Creasy	WN
MANAGEMENT						
Head Coach	Thom	as Makea	Manager		Alf Robson	
Assistant Coach	Jarrad	d Martin				
SERIES RESULT	S – 3rc	l Place				
OPPOSITION		RESULT	RUN	S FOR	RUNS AGA	INST
Black Sox		Loss		0	5	
Japan		Loss		1	2	
Australia		Win		7	2	
Australia		Win		4	2	
Japan		Loss		2	3	
Black Sox						



## New Zealand White Sox

Canada Cup Vancouver, British Columbia, Canada 17 - 22 July, 2018

## TEAM

Rita Hokianga	HB	Kyla Bromhead		AK	Kingsley Avery	AK
Taylor-Paige Stewart	USA	Ellie Cooper		USA	Kelley Renner	USA
Courtney Gettins	HB	Pallas Potter		ΗV	Krysta Hoani	AK
Jennifer Feret-Brear	AK	Hayley Breakwell		USA	Ancelle van Molendorf	AK
Nyree White	USA	Lara Andrews		ΗV	Mereana Makea	WN
Melanie Gettins	HB	Mikayla Werahiko	)	СВ		
MANAGEMENT						
Head Coach	Kevin	Gettins	Manage	r	Lyn Lockhart	
Assistant Coach	Tony	Simpson	Trainer		Deanna Paul	
Specialist Coach	Mike F	Roberts	Speciali	st Coa	ch Mike White	
Team Scorer	Lil Nat	tana				
RESULTS						
OPPOSITION		RESULT		RUNS F	OR RUNS AG	AINST
China		Win		5	3	
WR Renegades		Loss		5	9	
Can Elite		Loss		7	14	
Korea		Win		3	0	
Calahoo Erins		Win		7	0	
China		Win		6	0	



## New Zealand White Sox WBSC XVI Women's World Championships Chiba, Japan

2 – 12 August, 2018

TEAM	_			
I = A M		h		1
			/	

Rita Hokianga	HB	Kyla Bromhead	AK	Kingsley Avery	AK
Taylor-Paige Stewart	USA	Ellie Cooper	USA	Kelley Renner	USA
Courtney Gettins	HB	Pallas Potter	HV	Krysta Hoani	AK
Jennifer Feret-Brear	AK	Hayley Breakwell	USA	Ancelle van Molendorf	AK
Nyree White	USA	Lara Andrews	HV	Mereana Makea	WN
Melanie Gettins	HB	Mikayla Werahiko	о СВ		
MANAGEMENT					
Head Coach	Kevin	Gettins	Manager	Lyn Lockhart	
Assistant Coach	Tony	Simpson	Trainer	Deanna Paul	
Specialist Coach	Mike I	Roberts	Specialist Coa	ch Mike White	
Medical Support	Paul A	Aitu	Team Scorer	Lil Natana	
RESULTS- 13 <sup>th</sup> Pla	ace				
OPPOSITION		RESULT	RUNS F	OR RUNS AG	AINST
Chinese Taipei		Loss	4	7	
Netherlands		Loss	5	10	
United States of America		Loss	0	7	
South Africa		Win	6	0	
Puerto Rico		Loss	1	4	
Mexico		Loss	0	1	
Philippines		Win	2	0	
Venezuela		Loss	0	4	





## New Zealand White Sox

Asia Pacific Cup Blacktown Intl. Sportspark, Sydney, Australia 31 January – 3 February, 2019

TEAM

Aria Tawha	AK	Ashley Johnston	HV	Beth Reid	AK
Caitlyn Lewin	ΗV	Danica Ferriso	HV	Erin Blackmore	HV
Jennifer Feret-Brear	AK	Lara Andrews	HV	Loran Parker	AK
Lucy McIntyre	СВ	Melanie Gettins	HB	Zoe Tolhopf	AK
Mereana Makea	WN	Otila Tavite	HV	Tyler Morrison	AK
Amy Begg	СВ				
MANAGEMENT					
Head Coach	Kevin	Gettins	Manager	Aroha Meto	alf
Assistant Coach	Stan I	Doney	Team Scorer	Lil Natana	
Specialist Coach	Kelly I	Hardie			
RESULTS – 7th P	Place				
OPPOSITION		RESULT	RUNS F	OR RUN	S AGAINST
China		Loss	1		5
Aussie Spirit		Loss	1		2
Japan		Loss	0		10
Chinese Taipei		Loss	0		10
Italy		Loss	2		5
Australia A		Loss	0		7
Australia A		Loss	0		8
Australia A		LUSS	0		0



		New Ze	aland U23 Makassaar M Makassaar, I 15 – 23 Octo	ndonesia	'n
TEAM					
Curtis Dove	СВ	Lewis Gerard	AK	Alex Lundon	WN
Connor Peden	AK	Sam Marley	WN	Adam Woon	HB
Toby Bourgeois	AK	Jayden Stratford	WN	Callum Carson	WN
Jordan Tahana	AK	Josh Merritt	WN	Xavier Herrick	HB
Callum Bishop	СВ	Bailey Hamilton	СВ		
MANAGEMENT					
Head Coach	Steve	Deans	Manager	Margaret Mar	sh
Assistant Coach	Fergu	s McAlpine	Team Scorer	Carolyn McQ	ueen
RESULTS – 2nd F	Place				
OPPOSITION		RESULT	RUNS FO	R RUNS A	GAINST
Piccadilly		Win	7		0
Philippines		Win	5		0
Lakidende		Win	8		5
Pirates		Win	8		2
Piccadilly		Win	7		0
Bedford		Win	3		1
Lakidende		Loss	1		10
Philippines		Win	3		1
Pirates		Win	7		0
Lakidende		Loss	0		2





## **Temperzone U19 Junior Black Sox**

WBSC Junior Men's World Championships Prince Albert, Saskatchewan, Canada 7 – 15 July, 2018

Τ		1		1
	EA	1	V	l

TEAM					
Kody Clueard	WN	Seth Gibson	AK	Ryschaan Thompson	AUS
Sheldon Waller	AUS	Tobias Makisi	WN	Huw Davies	AK
Brad Carson	ΗV	Jared Gillard	HV	Josh Kelly	NN
Harrison Valk	AK	Tyrell Packer	HV	Reilly Makea	СВ
Brock Attewell	AK	Floyd Nola	AK	Kaleb Rona	NH
Andre Hart	WN	Taine Slaughter	AK		
MANAGEMENT					
Head Coach	Thoma	as Makea	Manager	Wayne Small	
Assistant Coach	Jarrad	I Martin	Battery Coach	Bevan Matene	
Team Scorer	Donna	a Gillard			

## RESULTS – 3rd Place

OPPOSITION	RESULT	RUNS FOR	RUNS AGAINST	-
Hong Kong	Win	10	0	
United States	Win	11	1	
Czech Republic	Win	8	1	
Canada	Loss	5	8	
Guatemala	Win	10	0	
Japan	Loss	4	6	
Mexico	Win	8	0	
Canada	Win	5	2	
Japan	Loss	3	5	





## **Temperzone U19 Junior Black Sox**

Auckland Easter Classic Rosedale Park, North Harbour 19 – 22 April, 2019

## TEAM

Te Kirika Cooper-Nicola	NH	Levi Wilson	NH	Jaydon McCabe-Priestly	СМ
Dallas Clifton	ΗV	Jacahn Roberts	MW	Joseph Simpson-Smith	MW
Jonathan Little	ΗV	Caleb Taylor	ΗV	Kahurangi Beamsley-Allan	HB
Dylan Jackson	WN	Ciaran Bolger	WN	Fletcher Due	СВ
Lopeti Sumner	СВ	Jacob Davidson	СВ	Reuben O'Neil	SL
Te Urewera Potini	AUS				

## MANAGEMENT

Head Coach	Thomas Makea	Manager	Mark Waters
Assistant Coach	Bevan Martin		
RESULTS – 1 <sup>st</sup> F	Place		
OPPOSITION	RESULT	RUNS FOR	RUNS AGAINST
Auckland White	Win	16	1
Auckland Blue	Win	6	3
Australia Gold	Loss	0	7
Australia Green	Win	5	4
North Harbour	Win	3	2
Counties Manukau	Win	3	0
Australia Green	Win	4	0
Auckland Blue	Final – Rained Out		





## New Zealand U19 Junior White Sox

Bev Smith Tournament Meadowlands Reserve, Auckland 30 November - 2 December, 2018

TEAM						
Taylor Chong-Nee	AK	Brooke Glas	sie	AK	Pearl-Marli Waetford	AK
Brooklyn Temu	AK	Jacqueline C	lay	СМ	Reegan Leppien	СМ
Kimihia Tangianau	HV	Rongomai L	uke-Royal	ΗV	Te Hau Landon-Lane	HV
Maarire Puketapu	ΗV	Nikita Hiroki		WN	Beyonce Rehutai	WN
Aroha Hibbert	WN	Layla McDov	vell	СВ		
MANAGEMENT						
Head Coach	Carl Tu	uinenga	Manag	jer	Gail Werahiko	
Head Coach Assistant Coach	Carl Tu Alison	•	Manag Scorer		Gail Werahiko Lynnette Leatha	art
	Alison	•				art
Assistant Coach	Alison	•	Scorer		Lynnette Leatha	
Assistant Coach RESULTS – 6th F	Alison	Boys	Scorer		Lynnette Leatha	
Assistant Coach RESULTS – 6th F OPPOSITION	Alison	Boys RESULT	Scorer	RUNS FO	Lynnette Leatha	
Assistant Coach RESULTS – 6th F OPPOSITION Te Aroha	Alison	Boys RESULT Loss	Scorer	RUNS F( 0	Lynnette Leatha DR RUNS AGA 3	
Assistant Coach RESULTS – 6th F OPPOSITION Te Aroha Otahuhu	Alison	Boys RESULT Loss Loss	Scorer	RUNS F( 0 3	Lynnette Leatha DR RUNS AGA 3	



## New Zealand U19 Junior White Sox

Canada Cup Surrey, British Columbia, Canada 13 – 23 July, 2018

4

7

TEAM						
Nikita Hiroki	WN	Brittany Terrey	СВ	Jaenin Koko-Lutau	WN	
Mikayla Lewin	HV	Maddison Roy	AK	Aroha Hibbert	WN	
Beyonce Rehutai	WN	Caitlyn Lewin	ΗV	Milla Glassie	AK	
Pearl-Marli Waetford	AK	Nerida Elson	AK	Te Hau Landon Lane	ΗV	
Taylor Chong-Nee	AK	Teagan Tautala-Hanita	ΗV	Beth Reid	AK	
Jacqueline Clay	СМ					
MANAGEMENT						
					Gail Werahiko	
Head Coach Assistant Coach	Carl Tu Alison	uinenga <b>Manag</b> Boys	jer	Gail Werahiko		
		•	jer	Gail Werahiko		
Assistant Coach		Boys	ger RUNS FO		INST	
Assistant Coach RESULTS		Boys			INST	
Assistant Coach RESULTS OPPOSITION		Boys RESULT	RUNS FO	DR RUNS AGA	INST	
Assistant Coach RESULTS OPPOSITION Calgary Adrenaline		Boys RESULT Won	RUNS FO	<b>DR RUNS AGA</b> 5	INST	

Loss



Delta Heat 01



## New Zealand U17 Emerging Sox Boys

### International Friendship Series Redlands, Queensland, Australia 9 – 13 July, 2018

## TEAM

Caleb Stewart	СВ	Trent Fa'aofo	AK	Nicholas Lowe	NN
Dylan Tonkin	AK	Tyler Mounty	СВ	Te Korewha Reihana	TR
Logan Fraser-List	NH	Braydan Hampton	ΗV	Dylan Jackson	WN
Taina Te Aonui	ΗV	Sage Shaw-Tait	ΗV	Yorel Alapaki	AK
Te Kirika Cooper-Nicola	NH	Jackson Taurarii	WN	Liam Bassick	HV
Harrison Wildbore	AK	Christian Marshall-Farrow	MB		

## MANAGEMENT

Head Coach	Kurtis Tomkins	Manager	Debbie Townley
Assistant Coach	Callum Ryan	Scorer	Raewyn Fergusson
RESULTS – 3rd F	Place		
OPPOSITION	RESULT	RUNS FOR	RUNS AGAINST
Southern Pride	Win	5	2
Queensland	Win	7	0
United South Island	Loss	0	4
Southside Stingers	Win	6	0
Australia Green	Win	4	0
Australia Gold	Loss	2	9
Australia Gold	Loss	3	6





## New Zealand U17 Emerging Sox Girls

Canada Cup Surrey, British Columbia, Canada 14 – 22 July, 2018

2

5

TEAM					
Alice Tessi	NH	Brooke Glassie	AK	Brooklyn Temu	AK
Lace Tangianau	HV	Mikayla Cross	AK	Chloe Rayner	USA
Alyssa McLean	WN	Kaiah Lee-O'Brien	AK	Reegan Leppien	WK
Bailey Robertson	HV	Kimihia Tangianau	HV	Rongomai Luke-Royal	ΗV
Erenora Hetet-Hauwaho	HV	Maarire Barnett- Puketapu	HV	Layla Bailey-McDowell	СВ
MANAGEMENT					
Head Coach	Karen Rig	jby I	Manager	Tui Brunner	
Assistant Casah	la altia Ora		-		
Assistant Coach	Jackie Sn	nith	Scorer	Lynnette Leatha	irt
RESULTS	Jackle Sh	nith	Scorer	Lynnette Leatha	irt
		nith S RESULT	Scorer RUNS FOI		
RESULTS					
RESULTS OPPOSITION		RESULT	RUNS FOI		
RESULTS OPPOSITION Washington Angels		<b>ESULT</b> Won	RUNS FOI 5	R RUNS AGAI	
<b>RESULTS</b> OPPOSITION Washington Angels Tri City Tritans		<b>ESULT</b> Won Won	RUNS FOI 5 4	R RUNS AGAI 1 2	
<b>RESULTS</b> OPPOSITION Washington Angels Tri City Tritans White Rock Renegades		<b>ESULT</b> Won Won Win	<b>RUNS FOI</b> 5 4 9	R RUNS AGAI 1 2 2	
<b>RESULTS</b> OPPOSITION Washington Angels Tri City Tritans White Rock Renegades Calgary Kiezen U16		<b>ESULT</b> Won Won Win Win	<b>RUNS FOI</b> 5 4 9 12	R RUNS AGAI 1 2 2 3	
<b>RESULTS</b> OPPOSITION Washington Angels Tri City Tritans White Rock Renegades Calgary Kiezen U16 Rivercity Hornets U16		<b>ESULT</b> Won Won Win Win Loss	<b>RUNS FOI</b> 5 4 9 12 4	R RUNS AGAI 1 2 2 3 8	



Loss


White Rock Renegades



## New Zealand U15 Developing Sox Boys

U17 Queensland State Championships Mackay, Queensland, Australia 22 – 24 September, 2018

TEAM					
Carlos Amai-Tatu	AK	Jacob Lee	AK	Maclain Roberts	AK
Ryan Earley	AK	Matthew Lowe	MB	Rakai Henare	HB
Jacahn Roberts	MW	Dallas Clifton	HV	Tyler Robb	HV
Jake Tibbitt	WN	Karl Gollan	WN	Jayden McCabe-Priestley	СМ
Dru de Lautour	СВ	Finn Mounty	СВ	Harrison Bruhns-Croy	СВ
Liam Potts	СВ	Mason Woodford	СВ		
MANAGEMENT					
Head Coach	Stephe	n Ratu	Manager	Megan Earley	
Assistant Coach	Wayne	Nichols			
Assistant Coach RESULTS – 2nd P	-	Nichols			
	-	Nichols RESULT	RUNS FO	R RUNS AGAIN	ST
RESULTS – 2nd P	-		<b>RUNS FO</b> 16	R RUNS AGAIN 0	ST
RESULTS – 2nd P	-	RESULT			ST
RESULTS – 2nd P OPPOSITION Bundaberg	-	<b>RESULT</b> Won	16	0	ST
RESULTS – 2nd P OPPOSITION Bundaberg Caboolture	-	<b>RESULT</b> Won Won	16 6	0 5	ST
RESULTS – 2nd P OPPOSITION Bundaberg Caboolture Mt Isa	-	<b>RESULT</b> Won Won Won	16 6 17	0 5 0	ST
RESULTS – 2nd P OPPOSITION Bundaberg Caboolture Mt Isa Ipswich	-	RESULT Won Won Won Won	16 6 17 10	0 5 0 3	ST
RESULTS – 2nd P OPPOSITION Bundaberg Caboolture Mt Isa Ipswich Toowoomba	-	RESULT Won Won Won Won Won	16 6 17 10 12	0 5 0 3 1	ST





## New Zealand U15 Developing Sox Girls

U17 Queensland State Championships Caboolture, Queensland, Australia 22 – 24 September, 2018

TEAM					
Shyah Hale	AK	Megan Sneddon	AK	Hope Maka	AK
Tyarn Bromhead-Lemalu	AK	Alyssa Bailey	СМ	Meeki Cooper-Nicola	WK
Hineawe Crawford	WK	Waimarie Weston	HV	Tayla-Kei Rahui-Laulau	ΗV
Zakiyah Rapihana-Sila	WN	Kiri Winiata-Enoka	WN	Arene Landon-Lane	WN
Manaia Makiri	СВ	Abbey Henderson	СВ	Kaiyah Ratu	СВ
Bella Lister	СВ				

## MANAGEMENT

Head Coach	Anthea Stringer	Manager	Priscilla Abraham				
Assistant Coach	Chris Telfer	Pitching Coach	Suzy De Lautour				
RESULTS – 1st Place							
OPPOSITION	RESULT	RUNS FOR	RUNS AGAINST				
Redcliffe	Win	13	5				
FNQ/Mackay	Win	12	0				
Ipswich	Win	11	0				
Logan City	Win	8	2				
Redlands	Win	13	5				
Brisbane	Win	7	3				
Brisbane (FINAL)	Win	10	3				



## NATIONAL TOURNAMENT RESULTS

## GOLDEN HOMES NATIONAL FASTPITCH CHAMPIONSHIP



Mizuno Ballpark, Christchurch 14 – 17 February, 2019

HOSTS: Canterbury Softball Chief Umpire: Mark McFarlane Chief Scorer: Lil Natana Statistician: Elaine Karsten SNZ Delegate: Eugene Gilbert

## MEN'S NFC RESULTS

#### **FINAL STANDINGS**

- 1st Auckland
- 2nd Wellington
- 3rd North Harbour
- 4th Japan
- 5th Canterbury
- 6th Counties Manukau / Waikato
- 7th Hutt Valley
- 8th Southern Pride

#### **INDIVIDUAL AWARDS**

TOP BATTER & MVP:

Kallan Compain (AK)



TOP PITCHER: Josh Pettett (WN)





1<sup>st</sup> Place – Auckland

# WOMEN'S NFC RESULTS

### **FINAL STANDINGS**

- 1st Hutt Valley
- 2nd Auckland
- 3rd Wellington
- 4th Counties Manukau/Waikato
- 5th Canterbury
- 6th Southern Pride

# INDIVIDUAL AWARDS

TOP BATTER: Lara Andrews (HV)



TOP PITCHER & MVP: Shivaun Landeros (HV)





1<sup>st</sup> Place – Hutt Valley

# **OPEN CLUB CHAMPIONSHIP**

# MEN'S RESULTS

### Rosedale Park, North Harbour 13 - 17 March, 2019

HOSTS: North Harbour Softball, Chief Umpire: Lindsay Edwards, Chief Scorer: Carolyn McQueen, Statistician: Lynnette Leathart & Charla Edwin, SNZ Delegate: Eugene Gilbert

### **FINAL STANDINGS**

Mt Albert Ramblers - AK Auckland United - AK

PCU Devils - CB

Auckland Marist - AK Poneke Kilbirnie - WN

Hutt Valley Dodgers - HV

Porirua City United - WN Johnsonville - WN

Hutt Valley Marist - HV

Roosters - NH Papanui - CB

Northcote - NH

Miramar - WN

Otahuhu - AK

Island Bay - WN

Howick - AK

Albion - CB

1st

2nd

3rd

4th

5th 6th

7th

8th

9th

10th

11th

12th 13th

14th

15th

16th 17th

### INDIVIDUAL AWARDS

TOP PITCHER: Ethan Johnston (PCU Devils)



### **TOP BATTER:**

**Reilly Makea (PK)** 

MVP:

Cole Evans (Ramblers)





1<sup>st</sup> Place – Mt Albert Ramblers

# WOMEN'S RESULTS

### Fraser Park, Lower Hutt 14 - 17 March, 2019

HOSTS: Hutt Valley Softball, Chief Umpire: Wiremu Tamaki, Chief Scorer: Elaine Karsten, Statistician: Sharon Williams, SNZ Delegate: Glen Roff

### **FINAL STANDINGS**

Howick - AK

Otahuhu - AK

Te Aroha - HV

Miramar - WN

Saints - HV PCU Angels - CB

Western Magpies - AK

Mt Albert Ramblers - AK

Waitakere Bears - AK

Auckland Marist - AK

Sydenham Kereru - CB

Johnsonville - WN Kaiapoi - CB

Halswell - CB

Papatoetoe - AK

1st

2nd

3rd

4th

5th

6th

7th 8th

9th

10th

11th

12th

13th 14th

15th

# INDIVIDUAL AWARDS


Cheyanne Tarango (Magpies)



### **TOP BATTER:**

**Reegan Leppien (Sydenham)** 





1st Place – Magpies

# **UNDER 23 NATIONAL TOURNAMENTS**

# UNDER 23 MEN'S

### Fraser Park, Lower Hutt 3 – 6 January, 2019

HOSTS: Hutt Valley Softball, Chief Umpire: Mark McFarlane, Chief Scorer: Christine Eden, Statistician: Joanne Hyde, SNZ Delegate: Glen Roff, Selector: Steven Deans

### **FINAL STANDINGS**

### **TOURNAMENT TEAM**

1st	Wellington
2nd	Hutt Valley
3rd	Auckland
4th	Canterbury
5th	Southland
6th	Waikato/North Harbour

TOP BATTER: Rhys Evans (AK - 0.579) TOP PITCHER: Ethan Johnston (CB) TOP CATCHER: Cameron Watts (CB) MVP: Callum Bishop (CB)

Reilly Makea	WN
Adam Woon	HV
Callum Carson	WN
Jay Johnston	HV
Jayden Stratford	WN
Dante Matakatea	WN
Xavier Herrick	WN
Zac Boyd	WN
Seth Gibson	AK
Liam Udy Johns	ΗV
Alex Lundon	WN
Damon Creasy	WN
Jackson Watts	СВ
Cory Collins	WK/NH
Harrison Valk	AK
Johnny Stratford (Coach)	WN
Zivana Hopa (Mgr)	SL



**1st Place - Wellington** 

# UNDER 23 WOMEN'S

### Fraser Park, Lower Hutt 4 – 6 January, 2019

HOSTS: Hutt Valley Softball, Chief Umpire: Mark McFarlane, Chief Scorer: Christine Eden, Statistician: Joanne Hyde, SNZ Delegate: Glen Roff, Selector: Stan Doney

### FINAL STANDINGS

### **TOURNAMENT TEAM**

1st	Auckland A	Brittany Terry	СВ
2nd	Wellington	Nikita Hiroki	WN
3rd	Canterbury	Tyler Morrison	AK
4th	Hutt Valley	Zoe Tolhopf	AK
5th	Auckland B	Kayla Rangiawha	WN
6th	Waikato	Caitlyn Lewin	HV
7th	Southland	Grace Hamilton	WN
		Lucy McIntyre	CB
TOP B	ATTER: Lucy McIntyre (CB)	Mikayla Werahiko	CB
TOP P	ITCHER: Nikita Hiroki (WN)	Mereana Makea	WN
TOP C	ATCHER: Kayla Rangiawha (WN)	Beth Reid	AK
MVP:	Beth Reid (AK)	Aroha Hibbert	WN
		Aria Tawha	AK
		Jhanaya Nathan	WK
		Reegan Leppien	WK

Steve Sila (Coach)	WN
Cheyanne Tarango (Mgr)	AKB



1st Place – Auckland A

# **UNDER 18 NATIONAL TOURNAMENTS**

# **UNDER 18 BOYS**

### Mizuno Ballpark, Christchurch 17 - 20 January, 2019

HOSTS: Canterbury Softball, Chief Umpire: Dave Beaumont, Chief Scorer: Pat Hannah, Statistician: Elaine Karsten, SNZ Delegate: Gail Werahiko, Selector: Paul De Latour

### **FINAL STANDINGS**

### TOURNAMENT TEAM

### **REST TEAM**

1st	Wellington	Taine Slaughter	AKA	Samuel Haehae	NH
2nd	Auckland A	Dylan Tonkin	AKA	Jontae McDonald	СВ
3rd	Hutt Valley	Dylan Jackson	WN	Braydon Hampton	ΗV
4th	Canterbury	Max Earley	AKA	Joshua Cheung	WN
5th	North Harbour	Caleb Taylor	HV	Harrison Wildbore	AKA
6th	Hawkes Bay	Te Hoera Sullivan	WN	Caleb Parsons	СВ
7th	Counties Manukau	Brock Evans	AK	Marlee Saunderson	СМ
8th	Manawatu	Jonathan Little	HV	Nick Lowe	NH
9th	Auckland B	Ethan Price	HV	Tane Mumu	ΗV
10th	Southland	Peter Tairoa-Campbell	WN	Jack Olson	AKB
11th	Tairawhiti	Kiahn Johnson	SL	Josh Richardson	SL
12th	Western Bay of Plenty	Ryan Early	AKA	Jacahn Roberts	MN
13th	Otago	Jackson Taurarii	WN	Te Kirika Cooper-Nicola	a NH
14th	Waikato	Ryschaan Thompson	AKA	Sage Shaw-Tait	ΗV
15th	Mid Canterbury	Lopeti Sumner	WBOP	Tane Ruru	TR
16th	South Canterbury				
		Dale Eagar (Coach)	WN	Ricky Earley (Coach)	AKA
TOP BATTERS: Jackson Taurarii		Tegan Edwin (Mgr)	NH	Megan Earley (Mgr)	AKA
& Broc	k Evans				

& Brock Evans TOP PITCHER: Taine Slaughter TOP CATCHER: Max Earley MVP: Dylan Jackson



1<sup>st</sup> Place - Wellington

# **UNDER 18 GIRLS**

### Resthills Park, Hamilton 17 – 20 January, 2019

HOSTS: Waikato Softball, Chief Umpire: Cass Seeling, Chief Scorer: Di Tulloch, Statistician: Lil Natana, SNZ Delegate: Eugene Gilbert, Selector: Carl Tuinenga & Alison Boys

**TOURNAMENT TEAM** 

### **FINAL STANDINGS**

1st	Hutt Valley
	•
2nd	Auckland A
3rd	Canterbury
4th	Wellington
5th	Counties Manukau
6th	Auckland B
7th	Southland
8th	Waikato
9th	Southside Stingers
10th	North Harbour
11th	Manawatu
12th	Hawkes Bay
13th	Tairawhiti

TOP BATTER: Caitlyn Lewin TOP PITCHER: Brooke Glassie TOP CATCHER: Milla Glassie MVP: Caitlyn Lewin

Brooke Glassie	AK
Cherie Inwood	СВ
Te Koopua Waipara	WN
Milla Glassie	AKA
Kimihia Tangianau	ΗV
Taylor Chong-Nee	AKA
Caitlyn Lewin	ΗV
Brooklyn Temu	AK
Maarire Puketapu	ΗV
Ruby Baxter	ΗV
Alice Tessi	NH
Beth Reid	AK
Erenora Hetet-Hauwaho	ъHV
Elizabeth Rice	СВ
Pania Reihana-Halford	NH
Naomi Shaw (Coach)	ΗV
Rebecca Annan (Mgr)	AK

пгет	
REDI	

Jasmine Horne	ΗV
Hineawe Crawford	WK
Reegan Leppien	СМ
Layla McDowell	СВ
Aareta Mohi	MW
Hope Maka	SL
Edna Hickey	AKA
Lace Tangianau	ΗV
Miriama Potter	MW
Fetu Tagaloa	AKB
Reign Tuhoro	NH
Stella Jorgenson	СВ
Richlyn Tuhoro	WK
Tyarn Bromhead-Lemal	u AKB

Stan Doney (Coach) AKA Rosita Whitehead (Mgr) TR



1st Place –Hutt Valley

# **UNDER 15 NATIONAL TOURNAMENTS**

# **UNDER 15 BOYS**

### Prince Edward Park, Papakura 10 - 13 January, 2019

HOSTS: Counties Manukau Softball, Chief Umpire: Rikki Thompson, Chief Scorer: Lynnette Leathart Statistician: Karina Reub, SNZ Delegate: Cowley Harris, Selector: Wayne Nichols

СВ

CB

### FINAL STANDINGS

### TOURNAMENT TEAM

Hunter Simpson

Jacob Neale

1st	Canterbury
2nd	Wellington
3rd	Hutt Valley
4th	Auckland A
5th	North Harbour
6th	Counties Manukau
7th	Manawatu
8th	Marlborough
9th	Western Bay of Plenty
10th	Auckland Development
11th	Hawkes Bay
12th	Southland
13th	Waikato
14th	Otago

### TOP BATTER: Te Rua Withers TOP PITCHER: Luca Mollison TOP CATCHER: Joseph Simpson-Smith MVP: Hunter Simpson

Luca Mollison	WN
Joseph Simpson-Smith	MW
Manakaa Dudley-Kiikor	o HB
Ciaran Bolger	WN
Kyan Mill-Cameron	WN
Fletcher Due	СВ
Trevon Hall-Taputu	WN
Shilo Rice	AK
Te Rua Withers	СМ
Nikau Barbarich	СВ
Jacob Laban	ΗV
Bonham Edwards	HB
Matthew Lowe (DP)	MB
Jason Kumaroa (Coach	) CB

Jason Kumaroa (Coach) CB Char Pouaka (Mgr) CB

### **REST TEAM**

Josh Kennedy	HV
Nopera Tangaroa	AKD
Elijah Heta	NH
Josh Forrester	OG
Dylan Stark	СВ
Haimona Maruera	OG
Max Sargent	CB
Amazing Tohiariki	HV
JP Gerbes	NH
Maui Hunt	WBOP
Barclay Cribb	MW
Connor Stanley	CB
Regan Cross	SL
Nathan Singleton	AKA
Campbell Puaha	СМ

Wayne Tibbits (Coach) WN Tracey Simpson-Smith (Mgr) MW



1st Place – Canterbury

# UNDER 15 GIRLS LITTLE LEAGUE

### Colquhoun Park, Palmerston North 10 - 13 January, 2019

HOSTS: Manawatu Softball, Chief Umpire: Tony Kaiaruna, Chief Scorer: Cat Hancock, Statistician: Di Tulloch, SNZ Delegate: Naomi Shaw, Selector: Anthea Stringer

AK

### **FINAL STANDINGS**

### **TOURNAMENT TEAM**

Shyah Hale

### **REST TEAM**

1st	Canterbury							
2nd	Auckland A							
T 3rd	Hutt Valley							
T 3rd	Wellington							
5th	Southland							
6th	Waikato							
7th	Hawkes Bay							
8th	North Harbour							
9th	Counties Manukau							
10th	Auckland Development							
11th	Tairawhiti							
12th	Manawatu							
тор в	ATTERS: Shyah Hale &							
Tisha Walker								
TOP PITCHER: Naia Elisara								
TOP CATCHER: Brie Hardy								

**MVP:** Naia Elisara

Naia Elisara СВ Cheyleigh Natana-Wihongi AK Brie Hardy CB WN Arene Landon-Lane Trinity Mackley-Flutey CB Wendy-Dawn Faraimo WN Kaiyah Ratu СВ AK Olivia Whiteman WK Meeki Cooper-Nicola Ariane Keresoma NH **Travell Rakoia-Marsters AK** Ocearn Mathews AK Samantha Fawcett-Kay CB Tyarn Bromhead-Lemalu AK Carley Ratu (Coach) CB

Rebecca Annan (Mgr) AK

Innika Hapuku-Lambert	ΗB
Shyann Wairau	WN
Anahera Wilson	SL
Tayla-Kei Rahui-Laulau	ΗV
Hannah Symon	SL
Rylee Watt	ΗV
Kuratangi Ronaki	WK
Toni Elers	SL
Apryl Trego	AK
Gabrielle Murare	AKD
Sierra Tai	ΗV
Shania Thompson	WN
Jasmine Ngawhika	ΗB
Hope Maka	AK
Tisha Walker	WK

Breanna Gibson (Coach) AK Olivia Thompson (Mgr) SL



**1st Place – Canterbury** 

# NZ SECONDARY SCHOOLS DIV 1 CHAMPIONSHIP

### Mizuno Ballpark, Christchurch 25 – 29 March, 2019

HOSTS: Canterbury Softball, Chief Umpire: Dave Beaumont, Chief Scorer: Vicky Griffiths, Statistician: Elaine Karsten, SNZ Delegate: Gail Werahiko & Lyn Lockhart

# **BOYS RESULTS**

### **FINAL STANDINGS**

- 1st Mt Albert Grammar School AK
- 2nd Rongotai College WN
- 3rd St Bernards College HV
- 4th St Thomas of Canterbury College CB
- 5th St Patricks College Silverstream HV
- 6th Marlborough Boys High School MB

### **INDIVIDUAL AWARDS**

TOP BATTER: Dallas Clifton (St Bernards) TOP CATCHER: Ryan Earley (MAGS) TOP PITCHER: Dylan Jackson (Rongotai) MVP: Dylan Jackson (Rongotai)

### **TOURNAMENT TEAM**

Dylan Jackson Liam Jardine-Ngauamo Loghan O'Leary Ryan Earley Oscar Clark Dallas Clifton Brock Evans Jonathan Little Caleb Stewart Logan Wakefield Lochlan McKenzie Thomas Moore Matthew Douglas Gareth Bevan Ciaran Bolger

Lance Roberts (Coach) Helen Josephs (Mgr) Rongotai MAGS St Patricks MAGS MAGS St Bernards St Bernards St Bernards St Thomas' St Patricks MAGS Rongotai Rongotai Rongotai Rongotai

MAGS Marlborough



1st Place - Mt Albert Grammar School

# **GIRLS RESULTS**

### **FINAL STANDINGS**

- 1st Wellington East Girls College WN
- 2nd One Tree Hill College AK
- 3rd Alfriston College CM
- 4th Kaiapoi High School CB

### **INDIVIDUAL AWARDS**

TOP BATTER: Beth Reid (OTHC) TOP CATCHER: Jordaan Arai-Hardie (WEGC) TOP PITCHER: Memoree Arai-Hardie (WEGC) MVP: Beth Reid (OTHC)

### **TOURNAMENT TEAM**

Sapphire Finau Memoree Arai-Hardie Jordaan Arai-Hardie Aylssa Bailey Beth Reid Melelose Manu-Topene Taylor Chong-Nee Neelia Fanguna Beyonce Rehutai Layla Bailey-McDowell Tessa Abraham Ariana Cameron-Jones Sulieti Manu-Topene Kaitlyn Peachey Fetu Tagaloa	OTHC WEGC Alfriston OTHC OTHC Alfriston OTHC WEGC Kaiapoi Alfriston WEGC OTHC WEGC OTHC
Tivi Sila (Coach)	WEGC
Danna Robson (Mgr)	Kaiapoi



1st Place – Wellington East Girls' College

# **SECONDARY SCHOOLS DIV 2 CHAMPIONSHIP**

### NORTH ISLAND Waikirikiri Reserve, Gisborne 26 – 29 March, 2019

HOSTS: Tairawhiti Softball, Chief Umpire: Ray Dyason, SNZ Delegate: Naomi Shaw

# NORTH ISLAND RESULTS

### **BOYS FINAL STANDINGS**

- 1st Palmerston North Boys High School MW
- 2nd Gisborne Boys High School TR
- 3rd Te Aute College HB
- 4th St. Peters College AK
- 5th Hastings Boys High School HB
- 6th Napier Boys High School HB
- 7th Whanganui High School WG
- 8th Fairfield College WK
- 9th Fraser High School WK
- 10th Tolaga Bay Area School TR

### GIRLS FINAL STANDINGS

- 1st Hamilton Girls High School WK
- 2nd Westlake Girls High School NH
- 3rd Palmerston North Girls High MW
- 4th Whanganui High School WG
- 5th Tolaga Bay Area School TR
- 6th Bishop Viard College WN
- 7th Lytton High School TR

### JOE OKADA TROPHY (BEST TEAM SPIRIT)

Mathew Peperi – Tolaga Bay Area School

Laura Dodds - Bishop Viard College

### **TEAM MVP'S**

Adam Nepe - Gisborne Boys High School Kahesha Briggs - Fraser High School Elijah Mataira - Hastings Boys High School Tre Wihongi - Palmerston North Boys High School Uenuku Kohatu - Tolaga Bay Area School James Drummond - Fairfield College Xavier Clarke-Lloyd - Napier Boys High School Jamie Lawlor - St Peters College – AK Reihana Wilkie - Te Aute College Devon Maihi - Whanganui High School Charm Atkins-Haddon - Hamilton Girls High Marino Te Rata-Owen - Palmerston NGHS Sapphire Hihi - Tolaga Bay Area School Maddison Gerbes - Westlake Girls High Kiana Jessup - Whanganui High School Karyn Matiahi - Lytton High School Full Team - Bishop Viard College

### SOUTH ISLAND Mizuno Ballpark, Christchurch 25 – 29 March, 2019

HOSTS: Canterbury Softball, Chief Umpire: Dave Beaumont, SNZ Delegate: Gail Werahiko & Lyn Lockhart

# SOUTH ISLAND RESULTS

### **BOYS FINAL STANDINGS**

- 1st Papanui High School CB
- 2nd Dunstan High School CO
- 3rd Shirley Boys High School CB
- 4th Southland Boys High School SL
- 5th Ashburton College MC
- 6th Riccarton High School CB
- 7th Ellesmere College CB
- 8th Burnside High School -CB


### **GIRLS FINAL STANDINGS**

- 1st Southland Girls High School SL
- 2nd Ashburton College MC
- 3rd Dunstan High School CO
- 4th Avonside Girls High School CB
- 5th Riccarton High School CB
- 6th Burnside College CB
- 7th Nelson College for Girls NN

### **TEAM MVP'S**

Reuben O'Neil - Dunstan High School Nikau Barbarich - Papanui High School Dru De Lautour - Shirley Boys High School Ben Symon - Southland Boys High School Jacob Gray - Ashburton College Jacob Davidson - Riccarton High School Josh Stoliker - Ellesmere College Nathma Kalubovilage - Burnside High School Gemma Taylor - Ashburton College Toni Elers - Southland Girls High School Maddy Waldron - Dunstan High School Sammantha Fawcett-Kay - Avonside Girls High Avalon Te Haara-Barr - Riccarton High School Tatiana Gibbs - Burnside High School Ella Patchett - Nelson College for Girls





# NATIONAL TOURNAMENT TROPHY & AWARD WINNERS

	MENS										
Golden	Golden Homes National Fastpitch Championship – Mizuno Ballpark, Christchurch										
Winning Team	Runner Up	MVP	Top Batter	Top Pitcher							
Auckland	Wellington	Kallan Compain	Kallan Compain	Josh Pettett							
	Open Club	Championship -	- Rosedale Park	k, North Harbour							
Winning Team	Runner Up	MVP	Top Batters	Top Pitcher							
Mt Albert Ramblers	Auckland United	Cole Evans	Reilly Makea	Ethan Johnston							
U23 Mens National Tournament – Fraser Park, Lower Hutt											
Winning Team	Runner Up	MVP	Top Batter	Top Pitcher	Top Catcher						
Wellington	Hutt Valley	Callum Bishop	Rhys Evans	Ethan Johnston	Cameron Watts						
Ten	nperzone U18 E	Boys National To	ournament – Miz	zuno Park, Chris	tchurch						
Winning Team	Runner Up	MVP	Top Batter	Top Pitcher	Top Catcher						
Wellington	Auckland	Dylan Jackson	Jackson Taurarii & Brock Evans	Taine Slaughter	Max Earley						
	U15 Boys Nati	onal Tourname	nt – Prince Edwa	ard Park, Papak	ura						
Winning Team	Runner Up	MVP	Top Batter	Top Pitcher	Top Catcher						
Canterbury	Wellington	Hunter Simpson	Te Rua Withers	Luca Mollison	Joseph Simpson-Smith						
Seconda	ary Schools Divi	sion 1 Boys Ch	ampionship – M	izuno Ballpark, (	Christchurch						
Winning Team	Runner Up	MVP	Top Batter	Top Pitcher	Top Catcher						
Mt Albert Grammar School	Rongotai College	Dylan Jackson	Dallas Clifton	Dylan Jackson	Ryan Earley						

	WOMENS										
Golden Homes National Fastpitch Championship – Mizuno Ballpark, Christchurch											
Winning Team	ning Team Runner up MVP Top Batter Top Pitcher										
Hutt Valley	Auckland	Shivaun Landeros	Lara Andrews	Shivaun Landeros							
Open Club Championship – Fraser Park, Lower Hutt											
Winning Team	Runner Up	MVP	Top Batter	Top Pitcher							
Western Magpies	Howick	Cheyanne Tarango	Reegan Leppien	Cheyanne Tarango							
U23 Womens National Tournament – Fraser Park, Lower Hutt											
Winning Team	Runner Up	MVP	Top Batter	Top Pitcher	Top Catcher						
Auckland	Wellington	Beth Reid	Lucy McIntyre	Nikita Hiroki	Kayla Rangiawha						
	U18 Girls N	lational Tournar	nent – Resthills	Park, Hamilton							
Winning Team	Runner Up	MVP	Top Batter	Top Pitcher	Top Catcher						
Hutt Valley	Auckland	Caitlyn Lewin	Caitlyn Lewin	Brooke Glassie	Milla Glassie						
U15 Girls	Little League N	lational Champi	onship – Colquł	noun Park, Palm	nerston North						
Winning Team	Runner Up	MVP	Top Batter	Top Pitcher	Top Catcher						
Canterbury	Auckland A	Nala Elisara	Shyah Hale	Nala Elisara	Brie Hardy						
Seconda	ary Schools Divi	sion 1 Girls Cha	ampionship – Mi	zuno Ballpark, (	Christchurch						
Winning Team	Runner Up	MVP	Top Batter	Top Pitcher	Top Catcher						
Wellington East Girls college	One Tree Hill college	Beth Reid	Beth Reid	Memoree Arai- Hardie	Jordaan Arai- Hardie						

# 2019 / 2020 NATIONAL TOURNAMENT FIXTURES

TOURNAMENT	VENUE	START DATE	END DATE
2019			
Secondary School	Fraser Park, Lower Hutt	Monday 25	Thursday 28
Junior Boys & Girls		November	November
U23 Men's	Mizuno Ballpark,	Thursday 5	Sunday 8
	Christchurch	December	December
U23 Women's	Mizuno Ballpark,	Thursday 5	Sunday 8
	Christchurch	December	December
2020			
U15 Boys	Te Atiawa Park,	Thursday 9	Sunday 12
	Paraparaumu	January	January
Little League U15 Girls	Mizuno Ballpark,	Thursday 9	Sunday 12
	Christchurch	January	January
U18 Boys	Colquhoun Park,	Thursday 16	Sunday 19
	Palmerston North	January	January
U18 Girls	Phyllis Street Reserve,	Thursday 16	Sunday 19
	Auckland	January	January
National Fastpitch	Fraser Park, Lower Hutt	Thursday 13	Sunday 16
Championship		February	February
Open Men's Clubs	Mizuno Ballpark,	Wednesday 18	Sunday 22
	Christchurch	March	March
Open Women's Clubs	Rosedale Park, North	Thursday 19	Sunday 22
	Harbour	March	March
Secondary School	Resthills Park, Hamilton	Monday 30	Friday 3
Div 1 Boys & Girls		March	April
Secondary School	Akina Park, Hastings	Tuesday 31	Friday 3
Div 2 NI Boys & Girls		March	April
Secondary School	Saxton Fields, Nelson	Tuesday 31	Friday 3
Div 2 SI Boys & Girls		March	April

# NATIONAL TOURNAMENT ENTRIES 1978 TO 2019

Total	172	163	175	182	208	214	216	224	210	241	225	229	231	216	201	183	172	165	162	147	145	135	130	135	131	160	165	168
Womens Open	19	17	22	16	22	23	22	22	22	18	19	22	22	13	20	12	16	14	17	13	14	16	15	10	17	13	13	14
SSch NI Jnr Girls	•	ı	1	ı	I	1		ı		,	ı	ı	•	ı	1	ı	I	ı	I	ı	1	,	1		1	ı	1	
SSch Girls Div 2			ı	·	ı			·			•			·			ı	·	ı	·							ı	
SSch Girls Div 1					1						•			9	8	8	8	8	8	8	10	œ	7	8	12	11	10	10
U15 Girls		,		16	18	20	18	22	23	25	23	25	28	23	21	19	19	18	20	17	17	19	15	19	13	20	21	18
U17 Girls	16	14	16	10	13	15	17	17	4	17	15	16	20	16	15	14	13	13	11	13	15	6	10	1	10	14	13	10
U19 Girls	16	17	19	18	15	16	14	10	14	15	12	13	14	15	10	10	7	6	5	7	7	9	5	8	80	7	7	8
Fillies	10	7	8	12	16	16	13	17	12	16	12	g	6	9	8	80	10	10	7	I	I	ı	1			ı	1	
Snr B Women	5	4	5	ı	I	ı		ı	1	ı	I	ı	1	ı	I	ı	I	ı	I	ı	I	ı	1			ı		
NFC Women	21	19	22	21	17	22	20	19	18	20	14	16	14	13	13	11	11	6	8	7	9	8	8	5	7	7	8	11
National League	•	ı		ı		•	•			10	~	~	~	~	+	~	•			ı		•	•		N	5	9	9
Mens Na Open Le	17 -	23 -		12 -	23 -	22 -		27 -	23 -	15 25	20 27	16 27	13 23	17 27	24	1 17	21 -	16 -	- 18	16 -	- 18	۔ ۲	17 -	- 17	14 M	17 7	18 7	22 7
SSch NI Jnr Boys	-	- 2	- 7	-	- 2	- 2	-		- 2	- -	- 2	- -	-	-	6		- 2	-	-	-	-	- 21	-	-	-	- -	-	
SSch Boys Div 2		·	1		1										1				1		1							
SSch Boys Div 1	1	,	1	,	ı	1	,	ı	1	ı	ı	,	1	6	8	8	8	8	8	8	8	8	æ	8	10	11	10	6
U15 Boys	ı	ı	ı	16	18	20	18	22	23	25	23	25	28	23	21	19	19	18	20	17	17	19	15	19	13	20	21	21
U17 Boys	16	14	16	10	13	15	17	17	14	17	15	16	20	16	15	14	13	13	11	13	15	g	10	11	10	14	13	14
U19 Boys	16	14	13	17	16	14	17	16	o	14	13	16	15	14	6	14	8	6	8	10	8	7	8	10	7	7	6	6
Colts	17	14	14	16	13	14	17	15	18	19	14	12	11	10	8	80	7	10	8	9	I	ı	1		1	ı	ı	
Div 2 Men	1	ı	I	I	I	1		I	1	ı	I	ı	1	I	I	ı	I	I	I	I	I	ı	1	ı	1	ı	1	
NFC Men	19	20	18	18	24	17	23	20	20	15	18	16	14	1	12	10	12	10	13	12	10	5	12	6	10	7	ര	6
Year	1978	1979	1980	1981	1982	1983	1984	1985	1986	1987	1988	1989	1990	1991	1992	1993	1994	1995	1996	1997	1998	1999	2000	2001	2002	2003	2004	2005

**53** | P a g e

Total	4	2	4	0	5	7	6	9	7	0	4	7	o O	Total	g
	194	181	174	180	191	177	179	166	157	180	164	177	189		156
Womens Open	16	14	14	15	14	11	15	13	18	16	13	16	17	Womens Open	15
SSch NI Jnr Girls				5	9	9	7			5		ı		SSch NI Jnr Girls	
SSch Girls Div 2	6	6	10	11	10	13	12	11	7	4	6	10	6	SSch Girls Div 2	14
SSch Girls Div 1	10	11	6	12	11	10	o	8	7	11	11	80	8	SSch Girls Div 1	4
U15 Girls	17	17	17	12	15	14	15	13	11	14	15	14	15	U15 Girls	12
U17 Girls	11	7	9	10	10	თ	9	0	10	6	10	13	1	U17 Girls	
U19 Girls	8	80	9	9	9	9	8	9	9	7	7	8	10	U18 Girls	13
Fillies					•		•		•					U23 Women	7
Snr B Wome n	•		1	ı	ı	ı	I	ı	ı					Snr B Wome n	
NPC /NFC Wome n	11	8	8	I	5	5	9	9	5	9	9	9	9	NPC /NFC Wome n	9
National League	6 5	6 6	5 4	6 5			1		ı 1					National League	
Mens Open	24	24	23	24	24	21	21	20	19	22	21	21	19	Mens Open	17
SSch NI Jnr Boys			1	6	10	8	8	9	ı	8	7	ı	8	SSch NI Jnr Boys	
SSch Boys Div 2	16	19	16	18	16	16	17	19	17	20	6	20	15	SSch Boys Div 2	18
SSch Boys Div 1	12	11	11	12	10	10	10	80	12	11	11	80	8	SSch Boys Div 1	9
U15 Boys	18	20	18	17	20	18	17	16	15	20	20	19	22	U15 Boys	14
U17 Boys	13	1	12	12	13	15	12	11	11	12	11	15	16	U17 Boys	
U19 Boys	8	10	10	0	10	80	8	12	11	8	10	12	12	U18 Boys	16
U23 Mens	•		1	ı	I	,	I	,	I				7	U23 Mens	9
Div 2 Men		1	1	I	5	ı	I	ı	I					Div 2 Men	
NPC /NFC Men	10		5	ľ	6	7	8	ø	8	7	7	7	0	NPC /NFC Men	8
Year	2006	2007	2008	2009	2010	2011	2012	2013	2014	2015	2016	2017	2018	Year	2019

| P a g e

# **SECTION 4 : FINANCIALS**

# **NEW ZEALAND SOFTBALL ASSOCIATION INC** For the Year Ended 31<sup>st</sup> May 2019

- Financial Statements
- Audit Report



# New Zealand Softball Association Inc.

For the year ended 31 May 2019

.

### New Zealand Softball Association Inc For the year ended 31 May 2019

### Contents

Directory	2
Statement of Comprehensive Revenue and Expenses	3
Statement of Changes in Net Assets	4
Statement of Financial Position	5
Statement of Cash Flows	6
Notes to the financial statements	7

1

### New Zealand Softball Association Inc For the year ended 31 May 2019

### Directory

Board of Directors	Lynda O'Cain (Chair) Rhys Casley Sharon Kawe Duncan Enoka Steve Leppien Chris Patterson
Registered office	Sporthouse 93 Hutt Park Road Seaview Lower Hutt
Nature of business	Leadership of Softball in New Zealand including delivery of national competitions and international competitiveness
Incorporated Societies Registration Number:	215729

### **Statement of Comprehensive Revenue and Expenses**

### For the Year Ended 31 May 2019

	Notes	31 May 2019 \$	31 May 2018 \$
Revenue from non-exchange transactions	5	·	
Sport NZ funding		747,139	690,881
Other grants		376,178	409,419
Sponsorship		244,771	248,132
Other Income	_	2,626	2,980
		1,370,714	1,351,412
Revenue from exchange transactions	-		
Membership (Capitation) fees and Affiliation Levy		155,272	153,656
International Youth Levy		4,740	5,055
White Sox Programme Levy		20,300	19,850
Merchandise Sales		20,342	17,883
Tournaments		60,783	55,748
Interest revenue		14,861	14,428
National team tours and camps		633,742	323,102
Other exchange income	_	11,730	5,600
		921,770	595,322
Total revenue	-	2,292,484	1,946,734
Expenses	6		
Employee related costs		566,255	665,269
Tournaments		169,411	103,316
National teams		1,185,131	973,834
Game development and High performance		169,287	121,626
Depreciation and amortisation	9	8,595	9,167
Other expenses		195,068	146,009
Total expenses		2,293,747	2,019,221
Total surplus/(deficit) for the year		(1,263)	(72,487)

Total comprehensive revenue and expense for the year(1,263)(72,487)



These financial statements should be read in conjunction with the notes to the financial statements

### Statement of Changes in Net Assets For the Year Ended 31 May 2019

	Note	International youth levy reserve	White Sox programme levy reserve	Accumulated comprehensive revenue and	Total equity
		\$	\$	expense \$	\$
Opening balance 1 June 2018		38,909	34,339	490,608	563,856
Surplus/ (Deficit) for the year		-	-	(1,263)	(1,263)
Transfers to reserves		4,740	20,300	(25,040)	-
Transfers from reserves		(15,000)	(7,000)	22,000	-
Closing equity 31 May 2019		28,649	47,639	486,305	562,593
Opening balance 1 June 2017		33,854	21,489	581,000	636,343
Surplus/ (Deficit) for the year		-	-	(72,487)	(72,487)
Transfers to reserves		5,055	19,850	(24,905)	**
Transfers from reserves		-	(7,000)	7,000	-
Closing equity 31 May 2018		38,909	34,339		563,856



These financial statements should be read in conjunction with the notes to the financial statements.

### **Statement of Financial Position** As at 31 May 2019

	Notes	31 May 2019 \$	31 May 2018 \$	31 May 2017 \$
Current assets		Ψ	φ	φ
Cash and cash equivalents	7	531,690	842,044	793,122
Investments	8	394,081	381,579	369,291
Receivables from exchange transactions		4,694	10,497	28,508
Receivables from non-exchange transactions		, _	· -	57,856
Prepayments		237,796	154,387	78,269
	-	1,168,261	1,388,507	1,327,046
Non-current assets	_	.,,,	1,000,001	1,027,040
Property plant and equipment	9	12,663	14,553	12,607
		12,663	14,553	12,607
Total assets		1,180,924	1,403,060	1,339,653
Current liabilities				
Trade and other creditors		49,712	125,644	82,458
Employee entitlements		47,481	39,500	51,546
Revenue in advance		521,138	674,060	569,306
		618,331	839,204	703,310
Total liabilities	_	618,331	839,204	703,310
Net assets		562,593	563,856	636,343
Equity				
Accumulated comprehensive revenue and expense		486,305	490,608	581,000
International Youth Levy reserve		28,649	38,909	33,854
White Sox Programme Levy reserve		47,639	34,339	21,489
Total net assets attributable to the owners of the controlling entity		562,593	563,856	636,343

Signed for and on behalf of the Board of Airectors who authorised these financial statements for issue on 29

July 2019

Director

Chief Executive Officer

5

These financial statements should be read in conjunction with the notes to the financial statements.

### Statement of Cash Flows For the Year Ended 31 May 2019

Notes	2019	2018
Cash flows from operating activities Receipts		
Receipts from grants	977,802	1,262,910
Receipts from other non-exchange transactions	247,397	251,112
Receipts from membership fees	178,707	196,572
Receipts from functions and events	633,742	323,102
Receipts from other exchange transactions	92,855	79,231
Interest received	14,861	14,428
	2,145,364	2,127,355
Payments		
Payments to suppliers	(1,878,237)	(1,377,717)
Payment to employees	(558,274)	(677,315)
	(2,436,511)	(2,055,032)
Net cash flows from operating activities	(291,147)	72,323
Cash flows from investing activities Payments		
Purchase of property, plant and equipment	(6,705)	(11,113)
Investments in short term deposits	(12,502)	(12,288)
	(19,207)	(23,401)
Net cash flows from investing activities	(19,207)	(23,401)
Net cash flows from financing activities		-
Net (decrease)/increase in cash and cash equivalents	(310,354)	48,922
Cash and cash equivalents at 1 June	842,044	793,122
Cash and cash equivalents at 31 May 7	531,690	842,044

These financial statements should be read in conjunction with the notes to the financial statements.



### 1 Reporting entity

The reporting entity is New Zealand Softball Association Inc (SNZ). SNZ is domiciled in New Zealand and is an incorporated society registered under the Incorporated Societies Act 1908.

The financial statements are presented for the year ended 31 May 2019.

These financial statements have been approved and were authorised for issue by the Board of Directors on 29 July 2019.

### 2 Statement of compliance

The financial statements have been prepared in accordance with Generally Accepted Accounting Practice in New Zealand ("NZ GAAP"). They comply with Public Benefit Entity International Public Sector Accounting Standards ("PBE IPSAS") and other applicable financial reporting standards as appropriate that have been authorised for use by the External Reporting Board for Not-For-Profit entities. For the purposes of complying with NZ GAAP, SNZ is a public benefit not-for-profit entity and is eligible to apply Tier 2 Not-For-Profit PBE IPSAS on the basis that it does not have public accountability and it is not defined as large.

Financial statements for the year ended 31 May 2019 presented by the The Board of Directors have been prepared under Tier 2 Not-For-Profit PBE Accounting Standards and in doing so has taken advantage of all applicable Reduced Disclosure Regime ("RDR") disclosure concessions, except for PBE FRS 47.

The 2019 year is the first year of adoption of Tier 2 reporting as SNZ has expenses in excess of \$2,000,000 for the two preceding years.

The financial statements for the year ended 31 May 2019 are the first prepared under Tier 2 PBE accounting standards. SNZ previously reported in accordance with Tier 3 Public Benefit Entity Simple Format Reporting – Accrual (Not-for-profit). The financial statements have been restated to meet Tier 2 requirements and this has not impacted upon the Statement of Financial Position, Statement of Changes in Net Assets and Statement of Comprehensive Revenue and Expenses.

SNZ's transition date is 1 June 2017. An opening PBE IPSAS RDR Statement of Financial Position has been included within these financial statements.

### 3 Summary of accounting policies

The significant accounting policies used in the preparation of these financial statements as set out below have been applied consistently to both years presented in these financial statements.

### 3.1 Basis of measurement

These financial statements have been prepared on the basis of historical cost, as modified by the fair value measurement of non-derivative financial instruments and land and buildings which are measured at fair value.



### 3.2 Functional and presentational currency

The financial statements are presented in New Zealand dollars (\$), which is the functional currency. All financial information presented in New Zealand dollars has been rounded to the nearest dollar.

### 3.3 Revenue

Revenue is recognised to the extent that it is probable that the economic benefit will flow and revenue can be reliably measured. Revenue is measured at the fair value of the consideration received. The following specific recognition criteria must be met before revenue is recognised.

### Revenue from non-exchange transactions

### Grant Revenue

Grant revenue includes grants given by other charitable organisations, philanthropic organisations and businesses. Grant revenue is recognised when the conditions attached to the grant has been complied with. Where there are unfulfilled conditions attaching to the grant, the amount relating to the unfulfilled condition is recognised as a liability and released to revenue as the conditions are fulfilled.

### Revenue from exchange transactions

### Membership fees

Capitation Fees are recorded as revenue when the cash is received. Capitation Fees are due in February based on team playing numbers for the season as per the Certificate of Playing Strength received.

Tour and camp levies are initially recorded as revenue in advance, and then recognised proportionally on the basis of the value of each session relative to the total value of the purchased services.

### Event revenue

Entrance fees for functions and events are recorded as revenue when the function or event takes place.

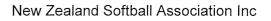
### Interest and dividend revenue

Interest revenue is recognised as it accrues, using the effective interest method.

### **Financial Assets**

Financial assets within the scope of NFP PBE IPSAS 29 Financial Instruments: Recognition and Measurement are classified as financial assets at fair value through surplus or deficit, loans and receivables, held-to-maturity investments or available-for-sale financial assets. The classifications of the financial assets are determined at initial recognition.

The categorisation determines subsequent measurement and whether any resulting revenue and expense is recognised in surplus or deficit or in other comprehensive revenue and expenses. SNZ's financial assets are classified as either financial assets at fair value through surplus or deficit, or loans and receivables. The financial assets include: cash and cash equivalents, short-term investments, receivables from non-exchange transactions, receivables from exchange transactions and investments.



All financial assets except for those at fair value through surplus or deficit are subject to review for impairment at least at each reporting date. Financial assets are impaired when there is any objective evidence that a financial asset or group of financial assets is impaired. Different criteria to determine impairment are applied for each category of financial assets, which are described below.

### Loans and receivables

Loans and receivables are non-derivative financial assets with fixed or determinable payments that are not quoted in an active market. After initial recognition, these are measured at amortised cost using the effective interest method, less any allowance for impairment. Cash and cash equivalents, short-term investments, receivables from non-exchange transactions, receivables from exchange transactions and non-equity investments fall into this category of financial instruments.

### Impairment of financial assets

At the end of reporting date an assessment is made as to whether there is objective evidence that a financial asset or a group of financial assets is impaired. A financial asset or a group of financial assets is impaired and impairment losses are incurred if there is objective evidence of impairment as a result of one or more events that occurred after the initial recognition of the asset (a 'loss event') and that loss event has an impact on the estimated future cash flows of the financial asset or the group of financial assets that can be reliably estimated.

For financial assets carried at amortised cost, if there is objective evidence that an impairment loss on loans and receivables carried at amortised cost has been incurred, the amount of the loss is measured as the difference between the asset's carrying amount and the present value of the estimated future cash flows discounted at the financial asset's original effective interest rate. The carrying amount of the asset is reduced through the use of an allowance account. The amount of the loss is recognised in the surplus or deficit for the reporting period.

In determining whether there is any objective evidence of impairment, SNZ first assesses whether there is objective evidence of impairment of financial assets that are individually significant, and individually or collectively significant for financial assets that are not individually significant. If it is determined that there is no objective evidence of impairment for an individually assessed financial asset, it includes the asset in a group of financial asset's with similar credit risk characteristics and collectively assesses them for impairment. Assets that are individually assessed for impairment and for which an impairment loss is or continues to be recognised are not included in a collective assessment for impairment.

If in a subsequent period, the amount of the impairment loss decreases and the decrease can be related objectively to an event occurring after the impairment was recognised, the previously recognised impairment loss is reversed by adjusting the allowance account. If the reversal results in the carrying amount exceeding its amortised cost, the amount of the reversal is recognised in surplus or deficit.

### **Financial liabilities**

The financial liabilities include trade and other creditors (excluding GST and PAYE), employee entitlements, loans and borrowings and deferred revenue (in respect to grants whose conditions are yet to be complied with).



All financial liabilities are initially recognised at fair value (plus transaction cost for financial liabilities not at fair value through surplus or deficit) and are measured subsequently at amortised cost using the effective interest method except for financial liabilities at fair value through surplus or deficit.

### 3.4 Cash and cash equivalents

Cash and cash equivalents are short term, highly liquid investments that are readily convertible to known amounts of cash and which are subject to an insignificant risk of changes in value.

### 3.5 Short term investments

Short term investments comprise term deposits which have a term of greater than three months and therefore do not fall into the category of cash and cash equivalents.

### 3.6 Property, plant and equipment

Items of property, plant and equipment are measured at cost less accumulated depreciation and impairment losses. Cost includes expenditure that is directly attributable to the acquisition of the asset. Where an asset is acquired through a non-exchange transaction, its cost is measured at its fair value as at the date of acquisition.

Depreciation is charged on a diminishing value basis over the useful life of the asset, except for land and buildings. Land and buildings are not depreciated. Depreciation is charged at rates calculated to allocate the cost or valuation of the asset less any estimated residual value over its remaining useful life:

•	Office equipment	48%
0	Training equipment	48%

Depreciation methods, useful lives and residual values are reviewed at each reporting date and are adjusted if there is a change in the expected pattern of consumption of the future economic benefits or service potential embodied in the asset.

### 3.7 Employee benefits

### Wages, salaries and annual leave

Liabilities for wages and salaries and annual leave are recognised in surplus or deficit during the period in which the employee provided the related services. Liabilities for the associated benefits are measured at the amounts expected to be paid when the liabilities are settled.

### 3.8 Income Tax

SNZ is exempt from income tax as its purpose is to promote softball for recreation or entertainment of the general public. This exemption is specifically provided by section CW46 of the Income Tax Act 2007.

### Goods and services tax (GST)

Revenues, expenses and assets are recognised net of the amount of GST except for receivables and payables, which are stated with the amount of GST included.

The net amount of GST recoverable from, or payable to, the Inland Revenue Department is included as part of receivables or payables in the statement of financial position.

Cash flows are included in the statement of cash flows on a gross basis and the GST component of cash flows arising from investing and financing activities, which is recoverable from, or payable to, the Inland Revenue Department is classified as part of operating cash flows.

### 3.9 Equity

Equity is the difference between total assets and total liabilities. Equity is made up of the following components:

### Accumulated comprehensive revenue and expense

Accumulated comprehensive revenue and expense is accumulated surplus or deficit since its formation, adjusted for transfers to/from specific reserves.

### International Youth Levy Reserve

This Reserve is used solely for the purpose of assisting Youth Team costs.

### White Sox Programme Levy Reserve

This Reverve is used solely for the purpose of assisting the White Sox. High Performance funding is not generally available for the White Sox.

### 4 Significant accounting judgements, estimates and assumptions

The preparation of these financial statements requires management to make judgements, estimates and assumptions that affect the reported amounts of revenues, expenses, assets and liabilities, and the accompanying disclosures, and the disclosure of contingent liabilities. Uncertainty about these assumptions and estimates could result in outcomes that require a material adjustment to the carrying amount of assets or liabilities affected in future periods.

### Judgements

In the process of applying accounting policies, management has made the following judgements, which have the most significant effect on the amounts recognised in the financial statements:



### **Operating lease commitments**

SNZ has entered into a number of vehicle leases.

It has determined, based on an evaluation of the terms and conditions of the arrangements, such as the lease term not constituting a substantial portion of the economic life of the vehicles, that it does not retain all the significant risks and rewards of ownership of these properties and accounts for the contracts as operating leases.

### Estimates and assumptions

The key assumptions concerning the future and other key sources of estimation uncertainty at the reporting date, that have a significant risk of causing a material adjustment to the carrying amounts of assets and liabilities within the next financial year, are described below. SNZ based its assumptions and estimates on parameters available when the financial statements were prepared. Existing circumstances and assumptions about future developments, however, may change due to market changes or circumstances arising beyond the control of SNZ. Such changes are reflected in the assumptions when they occur.

### Useful lives and residual values

The useful lives and residual values of assets are assessed using the following indicators to determine potential future use and value from disposal:

- The condition of the asset
- The nature of the asset, its susceptibility and adaptability to changes in technology and processes
- The nature of the processes in which the asset is deployed
- Availability of funding to replace the asset
- Changes in the market in relation to the asset

The estimated useful lives of the asset classes held are listed in Note 3.6.

### 5 Revenue from non-exchange transactions

Revenue from non-exchange transactions received during each reporting period are made up of the following:

	2019	2018
	\$	\$
Sport NZ Funding	747,139	690,881
Other Grants	376,178	409,419
Sponsorships	244,771	248,132
Other Non- exchange revenue	2,626	2,980

1,370,714 1,351,412



### 6 Components of net surplus

Surplus before tax includes the following specific expenses:

	2019	2018
	\$	\$
Employee related costs	566,255	665,269
Tournaments	169,411	103,316
National teams	1,185,131	973,834
Game Development and High Performance	169,287	121,626

### 7 Cash and cash equivalents

Cash and cash equivalents include the following components:

	2019	2018	2017
	\$	\$	\$
Cash at bank	317,120	629,305	581,576
Short-term deposits with maturities of less than 3 months	214,570	212,739	211,546
Total cash and cash equivalents	531,690	842,044	793,122

### 8 Investments

	2019	2018	2017
Term deposits – Maturing within 12 months of balance	\$ 394,081	\$ 381,579	\$ 369,291
date	394,081	381,579	369,291



### 9 Property plant and equipment

31 May 2019	Training	Office	
	Equipment	Equipment	Total
	\$	\$	\$
Cost	8,325	52,536	60,861
Accumulated depreciation	7,008	41,190	48,198
Net book value	1,317	11,346	12,663

.

31 May 2018	Training Equipment	Office Equipment	Total
	\$	\$	\$
Cost	8,325	45,832	54,157
Accumulated depreciation	5,793	33,811	39,604
Net book value	2,532	12,021	14,553
31 May 2017	Training	Office	
	Equipment	Equipment	Total
	\$	\$	\$
Cost	8,324	34,719	43,043
Accumulated depreciation	3,455	26,982	30,437
Net book value	4,869	7,737	12,606

Reconciliation of the carrying amount at the beginning and end of the period:

2019	Training Equipment \$	Office Equipment \$	Total \$
Opening balance	2,532	12,021	14,553
Additions	· -	6,704	6,704
Depreciation	1,215	7,379	8,594
Closing	1,317	11,346	12,663
2018	Training	Office	
	Equipment	Equipment	Total
	\$	\$	\$
Opening balance	4,869	7,737	12,606
Additions	-	11,113	11,113
Depreciation	2,337	6,829	9,166
Closing	2,532	12,021	14,553



### 10 Related party transactions

		2019	2018
Related Party	Description of the Transaction	\$ Value of transactions	\$ Value of transactions
2021 Softball Limited (S2021)	S2021 is a Related Party as Mrs Sharon Kawe is a Director of that entity and SNZ. The first tranche of funding from ATEED for delivery of the 2021 Men's Softball World Cup was paid to SNZ who held the funds on S2021's account until the company was fully established.	57,500	-

### 11 Key Management Personnel

The key management personnel, as defined by PBE IPSAS 20 Related Party Disclosures, are the members of the governing body which is comprised of the Board of Directors, the Chief Executive Officer and the Softball Manager. Due to a resignation by one board member there is currently six board members serving. No board members receive remuneration. The aggregate remuneration of key management personnel and the number of individuals, determined on a full-time equivalent basis, receiving remuneration is as follows:

	2019	2018
	\$	\$
Total Remuneration	213,711	219,937
Number of Persons	2	2

### 12 Remuneration and compensation to close family members of key management personnel

During the reporting period, total remuneration and compensation of \$60,000 (2018: \$46,524) was provided by SNZ to employees who are close family members of key management personnel.

### 13 Leases

As at the reporting date, the Board of Directors has entered into the following non-cancellable operating leases:

	2019	2018
	\$	\$
Not later than one year	32,965	41,293
Later than one year and no later than five years Later than five years	1,280	34,245
	34,245	75,538



### 14 Categories of financial assets and liabilities

The carrying amounts of financial instruments presented in the statement of financial position relate to the following categories of assets and liabilities:

	2019	2018	2017
	\$	\$	\$
Financial assets			
Loans and receivables			
Cash and cash equivalents	317,120	629,305	581,576
Short term investments	214,570	212,739	211,546
Receivables from exchange transactions	2,675	10,497	28,508
Receivables from non-exchange transactions	-	-	57,856
Prepayments	237,796	154,387	78,269
Investments	394,081	381,579	369,291
	1,166,242	1,388,507	1,327,046
Financial liabilities			
At amortised cost			
Trade and other creditors	12,925	104,770	53,198
Employee entitlements	47,481	39,500	51,546
Deferred Revenue (conditions attached)	521,138	674,060	569,306
	581,544	818,330	674,050

### 15 Capital commitments

There were no capital commitments at the reporting date. (2018: \$Nil).

### 16 Contingent assets and liabilities

There are no contingent assets or liabilities at the reporting date. (2018: \$Nil).

### 17 Events after the reporting date

The Board of Directors and management is not aware of any other matters or circumstances since the end of the reporting period, not otherwise dealt with in these financial statements that have significantly or may significantly affect the operations of the SNZ. (2018: \$Nil).



# Independent Auditor's Report

Grant Thornton New Zealand Audit Partnership L15, Grant Thornton House 215 Lambton Quay P O Box 10712 Wellington 6143 T +64 4 474 8500 F +64 4 474 8509 www.grantthornton.co.nz

### To the Members of New Zealand Softball Association Inc

### Report on the Audit of the Financial Statements

### Opinion

We have audited the financial statements of New Zealand Softball Association Inc (the Society) on pages 3 to 16 which comprise the statement of financial position as at 31 May 2019, and the statement of comprehensive revenue and expenses, statement of changes in net assets and statement of cash flows for the year then ended, and notes to the financial statements, including a summary of significant accounting policies.

In our opinion, the accompanying financial statements present fairly, in all material respects the financial position of the Society as at 31 May 2019 and its financial performance and cash flows for the year then ended in accordance with Public Benefit Entity International Public Sector Accounting Standards (Not-For-Profit) Reduced Disclosure Regime issued by the New Zealand Accounting Standards Board.

### Basis for Opinion

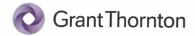
We conducted our audit in accordance with International Standards on Auditing (New Zealand) (ISAs (NZ)). Our responsibilities under those standards are further described in the *Auditor's Responsibilities* for the Audit of the Financial Statements section of our report. We are independent of the Society in accordance with Professional and Ethical Standard 1 (Revised) *Code of Ethics for Assurance Practitioners* issued by the New Zealand Auditing and Assurance Standards Board, and we have fulfilled our other ethical responsibilities in accordance with these requirements. We believe that the audit evidence we have obtained is sufficient and appropriate to provide a basis for our opinion.

Our firm carries out other assignments for Society in the area of other assurance services. The firm has no other interest in the Society.

### Board Members' Responsibilities for the Financial Statements

The Board Members are responsible on behalf of the Society for the preparation and fair presentation of these financial statements in accordance with Public Benefit Entity International Public Sector Accounting Standards (Not-For-Profit) Reduced Disclosure Regime issued by the New Zealand Accounting Standards Board, and for such internal control as those charged with governance determine is necessary to enable the preparation of financial statements that are free from material misstatement, whether due to fraud or error.

In preparing the financial statements, those charged with governance are responsible for assessing the Society's ability to continue as a going concern, disclosing, as applicable, matters related to going concern and using the going concern basis of accounting unless the Board Members either intend to liquidate the Society or to cease operations, or have no realistic alternative but to do so.



### Auditor's responsibilities for the Audit of the Financial Statements

Our objectives are to obtain reasonable assurance about whether the financial statements as a whole are free from material misstatement, whether due to fraud or error, and to issue an auditor's report that includes our opinion. Reasonable assurance is a high level of assurance, but is not a guarantee that an audit conducted in accordance with ISAs (NZ) will always detect a material misstatement when it exists. Misstatements can arise from fraud or error and are considered material if, individually or in the aggregate, they could reasonably be expected to influence the economic decisions of users taken on the basis of these financial statements.

A further description of the auditor's responsibilities for the audit of the financial statements is located on the External Reporting Board's website at: <u>https://www.xrb.govt.nz/standards-for-assurance-practitioners/auditors-responsibilities/audit-report-8/</u>

### Restriction on use of our report

This report is made solely to the members, as a body. Our audit work has been undertaken so that we might state to the members, as a body, those matters which we are required to state to them in an auditor's report and for no other purpose. To the fullest extent permitted by law, we do not accept or assume responsibility to anyone other than the Society and its members, as a body, for our audit work, for this report or for the opinion we have formed.

### Grant Thornton New Zealand Audit Partnership

Grant Thornton

N Keddie Associate Director Wellington

29 July 2019